Indiabulls Real Estate Limited

Discussion Materials

February 2022



Disclaimer



This presentation ("Presentation") does not constitute a prospectus, offering memorandum or an offer, or a solicitation of any offer, to purchase or sell any securities.

This presentation should not be considered as a recommendation that any investor should subscribe for or purchase any securities of Indiabulls Real Estate Limited ("Company") or its subsidiaries (collectively, the "Group") and should not be used as a basis for any investment decision.

The information contained in this presentation is only current as of its date and has not been independently verified. The Group will not update you in the event the information in the presentation becomes stale. Moreover, both express or implied representation or warranty is made as to, and no reliance should be placed on, the accuracy, fairness or completeness of the information presented or contained in this presentation.

None of the Group or any of its affiliates, advisers or representatives accept any liability whatsoever for any loss howsoever arising from any information presented or contained in this presentation. Furthermore, no person is authorized to give any information or make any representation which is not contained in, or is inconsistent with, this presentation. Any such extraneous or inconsistent information or representation, if given or made, should not be relied upon as having been authorized by or on behalf of the Group.

This presentation is highly confidential, being given solely for your information and for your use, and may not be copied, reproduced or redistributed to any other person in any manner. The distribution of this presentation in certain jurisdictions may be restricted by law. Accordingly, any persons in possession of this presentation should inform themselves about and observe any such restrictions.

This presentation contain certain statements of future expectations and other forward-looking statements, including those relating to the Group's general business plans and strategy, its future financial condition and growth prospects, and future developments in its sectors and its competitive and regulatory environment. In addition to statements which are forward looking by reason of context, the words 'may', 'will', 'should', 'expects', 'plans', 'intends', 'anticipates', 'believes', 'estimates', 'predicts', 'potential' or 'continue' and similar expressions identify forward looking statements. All forward looking statements are subject to risks, uncertainties and assumptions that could cause actual results, performances or events to differ materially from the results contemplated by the relevant forward-looking statement. The factors which may affect the results contemplated by the forward-looking statements could include, among others, future changes or developments in (i) the Group's business, (ii) the Group's regulatory and competitive environment, and (iii) political, economic, legal and social conditions in India or the jurisdictions in which our Group operates.

The information contained herein does not constitute an offer of securities for sale in the United States or in any other jurisdiction. Securities may not be offered or sold in the United States absent registration or an exemption from registration under the U.S. Securities Act of 1933, as amended.

Notes & Glossary

Indiabuls

Notes:

- ▶ All figures in this presentation are as of December 31, 2021 unless otherwise stated
- ▶ Figures has been rounded off to nearest single decimal / integer for ease of presentation
- Area (msf) represents unsold residential saleable area including commercial area sold on strata sale basis / leasable commercial area unless otherwise stated
- The ownership of the Sky Forest project is with IPPL, which is currently owned by certain third parties. IPPL also owns certain commercial projects, which are intended to be demerged to another entity pursuant to a scheme of arrangement (which is currently subject to regulatory approvals) (the "IPPL Demerger"). Post completion of the IPPL Demerger, IBREL has a right to purchase IPPL (which will then hold only the Sky Forest project) from the current owners of IPPL. There is no assurance that the IPPL Demerger will be completed Further, pursuant to the merger scheme with Embassy, post completion of the IPPL Demerger, IPPL is proposed to be acquired by NAM Opco for a pre-agreed swap. Post this acquisition, NAM Opco shall merge with IBREL pursuant to the composite scheme of merger between Embassy and IBREL; subject to regulatory approvals. Accordingly, upon giving effect to the merger, the Sky Forest project shall be transferred to

Key Terms and Definitions:

- . ₹ / Rs. Indian Rupees, the legal currency of the Republic of India
- 9MFY2021 9 months ending starting April 1, 2021 to December 31, 2021
- 3. AIF Alternative Investment Fund
- 4. Anarock Research Real Estate Industry Report by Anarock Property Consultants Private Limited
- AUM Assets under management
- Average Sales Price / ASP Average of the sales price at a project for the six months ended December 31, 2021.
 In case there were no sales in the six months period ended December 31, 2021, ASP refers to the last transacted price

IBREL. Even if the merger is not consummated, IBREL retains the right to purchase IPPL, as set out in the paragraph above

- 7. BFSI Banking, Financial Services and Insurance Sector
- 8. BLR Bengaluru
- 9. CCI Competition Commission of India
- 10. Collections Represents gross collections including taxes & duties
- 11. CR Crore, equal to 10 million
- 12. CSR Corporate Social Responsibility
- 13. Calendar year or CY Period of 12 months commencing from January 1 & ending on December 31
- 14. Dec'21 As of December 31, 2021
- 15. Embassy NAM Estates Pvt Ltd, Embassy One Developers Pvt Ltd, Summit Developments Pvt Ltd, Embassy East Business Park Pvt Ltd and EOCDPL (together, the "Amalgamating Group") with its subsidiaries
- 16. Embassy Group Embassy Property Developments Private Limited with its subsidiaries
- 17. Embassy REIT Embassy Office Parks REIT
- 18. EOCDPL / NAM Opco Embassy One Commercial Property Development Private Limited with its subsidiaries
- 19. Financial year or FY Period of 12 months commencing on April 1 of a year & ending on March 31 of the next year
- 20. GCC Global Capability Centers
- 21. HR Human Resources
- 22. IBREL/Indiabulls Indiabulls Real Estate Limited together with its subsidiaries
- 23. Indian Stock Exchanges BSE and NSE, taken together
- 24. Inventory Unsold residential saleable area including commercial area sold on strata sale basis
- 25. IPPL Indiabulls Properties Private Limited
- 26. IT/ITeS Information Technology / Information Technology enabled Services
- 27. JDA Joint Development Agreement
- 28. JV Joint Venture
- 29. Leasable Area Area which is earmarked to be leased out to tenants; based on management plans and estimates

- 30. MM million
- MMR / Mumbai Metropolitan Region Mumbai along with satellite cities of Thane, Navi Mumbai, Panvel, etc.
- MSF Million square feet
- 33. NCLT National Company Law Tribunal
- 34. NCR National Capital Region, comprising satellite cities of Delhi including Gurgaon, Noida, Sonepat etc.
- 35. Near Completed Projects Development in the last mile of finishing, OC for which is expected within 12 months
- 6. Net Debt Total external borrowings excluding related intercompany payables less cash & cash equivalents
- 37. New Sales Gross active sales net of taxes (Indiabulls), Net sales incl. taxes post cancellations (Embassy)
- 38. NOC No Objection Certificate
- 39. Non-core Areas Areas other than the markets of MMR, NCR and Bangalore
- 40. OC Occupancy Certificate
- 41. Ongoing Projects Projects / phases where active design & planning / construction work has commenced
- 42. PE Private Equity
- 43. Pending Costs Estimated construction costs (incl. statutory cost) yet to be incurred to complete the project
- 44. Planned Projects Projects where active design & planning work has not yet commenced
- PSF Per square feet
- 46. R&D Research and Development
- 47. REIT Real Estate Investment Trust
- 48. Saleable Area Area which is earmarked to be sold; based on management plans and estimates
- 49. SEBI Securities and Exchange Board of India
- 50. SEZ Special Economic Zones
- 51. Sold Receivables Amount pending to be received for booked / sold area for which invoices are generated / yet to be generated and are net of taxes & refunds. Also includes billed and unbilled receivables which are not due
- 52. SRA Slum Rehabilitation Authority
- 53. Ultra-luxury Projects Projects having a ticket size of over ₹25 million
- 54. US\$ United States Dollar
- 55. U.S. United States
- 56. Vizag Visakhapatnam
- 57. VP -Vice President
- 58. VS Versus
- 59. Wework Wework India / Wework Global

Today's Presenters





Sachin Shah President

▶ 20+ Years Experience

► Former Chief Investment Officer of Embassy REIT

▶ Previously with Samsara Capital, Starwood Capital Group & The Blackstone Group



Anil Mittal
Chief Financial Officer

▶ 15+ Years Experience

► Former VP Finance of Indiabulls Securities



Atul Chandra
Senior Vice President

- ▶ 19+ Years Experience
- ▶ Former Chief Investment Officer of Samsara Finance Private Limited
- ▶ Previously with Capri Global Capital Limited, ICICI Bank, Union Bank of India and Corporation Bank

A New Beginning | Larger, Stronger and Diversified





- Listed Platform enhanced ability to attract foreign/domestic institutional investor base
- Focus on key markets of Mumbai Metropolitan Region and National Capital Region
- Among the largest land bank in the listed space⁽¹⁾ multiple avenues for monetization



- Promoter with a primary focus on real estate
- Footprint into the fastest growing commercial and residential markets of Bengaluru⁽¹⁾
- Pipeline of commercial asset developments
- Existing relationships / partnership with marquee investors and tenants
- Track record to develop & monetize commercial assets

The proposed merger seeks to provide stakeholders a consolidated platform that is run professionally and with a focus on execution and growth

Key Updates Since Merger Announcement



Merger Status

- ✓ Approval of the Scheme by Board of Directors
- √ "No Objection Letters" from Indian Stock Exchanges (post review by SEBI) and CCI
- Shareholders approved the scheme on Feb 12
- ✓ NCLT final review & approval order awaited

Board & Management

- Founder Mr. Sameer Gehlaut resigned; Board & Shareholders approved de-classification as Promoter, subject to regulatory approvals
- Induction of new Independent Director & Non-Executive Chairman – Mr. K. G. Krishnamurthy (Former MD & CEO of HDFC Property Ventures)
- Induction of Mr. Sachin Shah as President

Indiabulls Performance

- New Sales⁽¹⁾ of 1.3 msf worth ₹1,058 Cr (9MFY22) vs 1.7 msf worth ₹1,987 Cr (FY21)
- Collections⁽²⁾ of ₹946 Cr (9MFY22) vs ₹2,153 Cr (FY21)
- Net Debt stood at ₹976 Cr (Dec'21)

New Deals

- Embassy Bayview First residential project in Mumbai ~0.5 msf (Embassy share 0.3 msf)
- Embassy Springs Enters senior living space with Columbia Pacific Communities, project spans across 0.5 msf (Embassy share 0.2 msf)
- AIF (office development platform) owned 80:20 with a leading Canadian institutional fund, with an investment capacity of up to US\$ 500 mm

Embassy Performance

- New Sales of 0.3 msf worth ₹303 Cr (9MFYY22)
 vs 0.6 msf worth ₹442 Cr (FY21)
- Collections of ₹249 Cr (9MFY22) vs ₹258 Cr (FY21)
- **Net Debt**⁽³⁾ stood at ₹5,407 **Cr** (Dec'21)

Integration

- Integration committee for both the entities have begun work to understand each others processes with respect to:
 - o Projects & operations
 - o Accounting & HR policies
 - o System & IT processes
- Indiabulls offices relocated to Wework Mumbai & Gurgaon

⁾ Includes Sky Forest project with new sales of ~0.1 msf worth ₹215 Cr (9MFY22) vs ~0.2 msf worth ₹351 Cr (FY21)

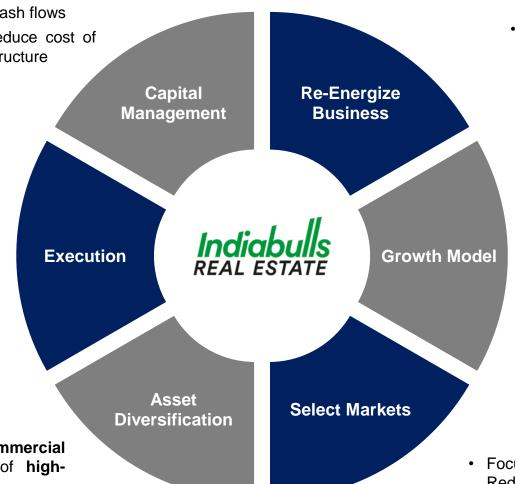
⁽²⁾ Includes Sky Forest project with collections of ₹165 Cr (9MFY22) vs ₹217 Cr (FY21)

Strategy & Way Forward



- Visibility on near-term liquidity & cash flows
- De-lever the balance sheet, reduce cost of debt & maintain a prudent capital structure

- Focus on execution and completion of existing projects to meet delivery timelines
- Continued focus on monetization of finished inventory



Renewed focus on brand re-positioning & governance

- Organic growth from new launches on existing land parcels
- Asset light growth strategy with new projects under a joint development / development fee management model

- Well balanced residential and commercial mix; diversified residential mix of highvalue & high-volume products
- Opportunity to monetize commercial assets to listed REITs and institutional investors

 Focus on core markets of MMR (Residential / Redevelopment / SRA), NCR (Residential and Commercial) & Bengaluru (Commercial, Residential and plotted developments)

Growth Opportunities



1

Supportive Macros & Improving Fundamentals

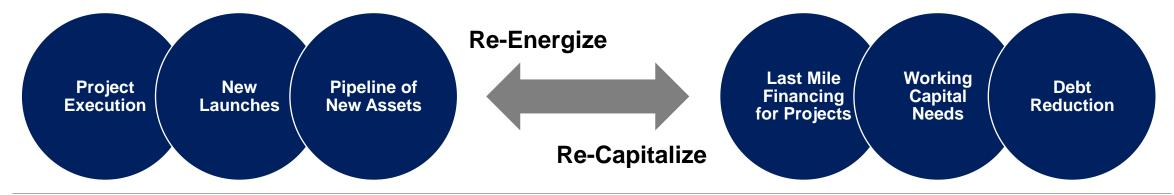
- ✓ Residential sector at the cusp of a cyclical inflection point
- ✓ Consolidation amongst developers
- ✓ Shift towards developers with strong execution record
- ✓ Narrowing gap between home loan rates & rental yields
- ✓ Significant improvement in affordability
- ✓ Residential Sales have kept up despite Covid impact

2

Re-Energize & Re-Capitalize Business



- ✓ Delivery & Sales of OC / near completed inventory
- ✓ Ramp-up development of ongoing projects & revive sales
- ✓ Launch planned projects
- Pursue new development deals
- Re-capitalize balance sheet prior to combination new pipeline of assets coming in



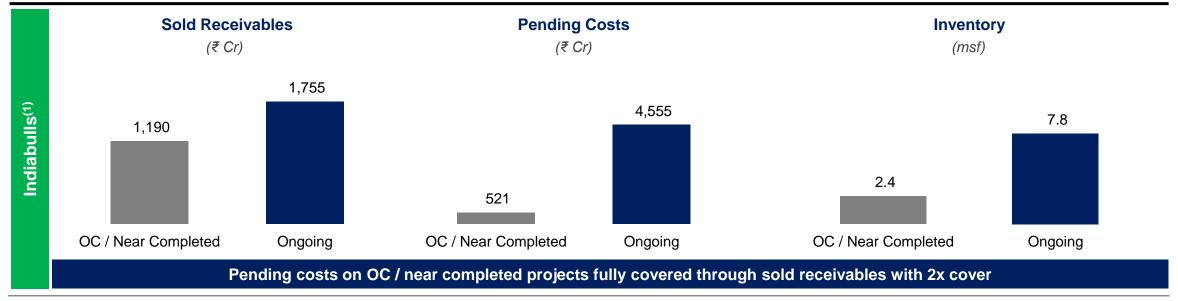


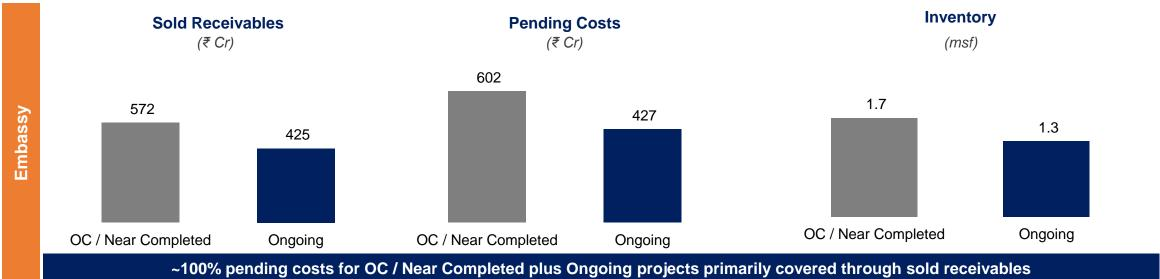


Particulars	India	bulls ⁽¹⁾	Emb	assy		Geographi	cal Footprint	
Overview Area (msf)	Listed real es	tate platform with f 17.6 msf	market of Be	commercial assets ding commercial angaluru with an leasable area of	Area (msf)			Indiabulls ⁽¹⁾ Embassy
Geographic Presence	• • • •	read across MMR, , Vadodara, Vizag	■ 14 projects Bengaluru, Mur	spread across mbai and Chennai	NCR • Jodhpur •	0.3		
Asset Class (by Area) Residential Commercial	Area) idential		20%		Vadodra ● MMR •	0.2 2.1		ndore • Vizag
Saleable + Leasable Area	17.6 msf		10.8 msf + 42.5 msf		Bengaluru •	51.6 1.4	•	Chennai
Area (msf)	Residential	Commercial	Residential	Commercial		VIZ		
OC / Near Completed	1.9	0.5	1.7	-	Segment	OC / Near Completed	Ongoing	Planned
Ongoing	7.7	0.1	1.3	-	Residential ⁽¹⁾	3.6	9.0	13.9
Planned	6.1	1.3	7.8	42.5	Commercial	0.5	0.1	43.8

Visibility on Near Term Liquidity







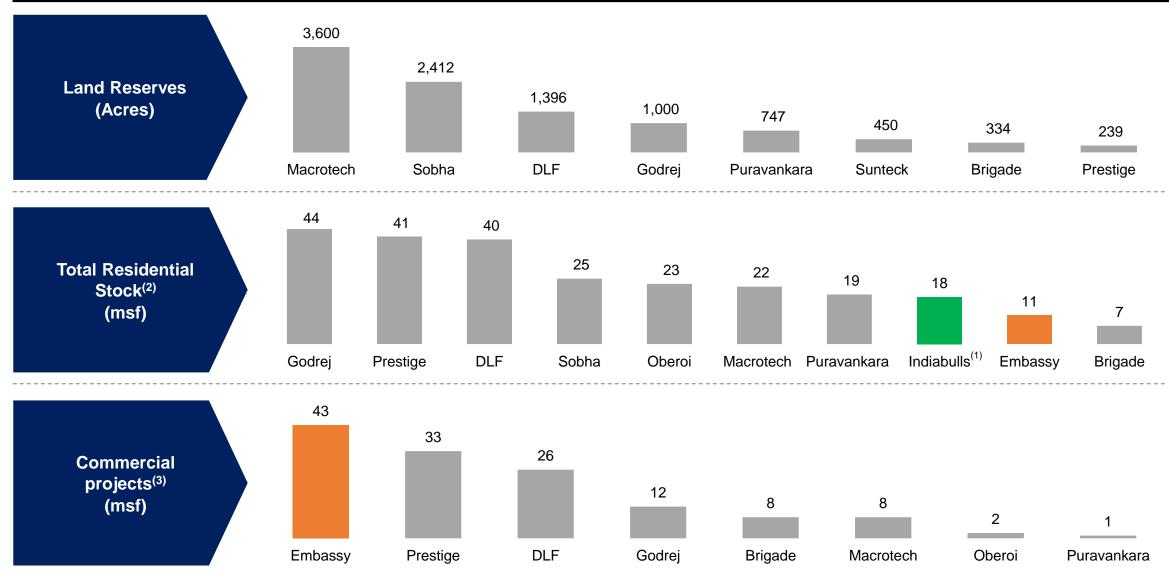




	Location	Micro-market	Land (Acres)	Total Area (msf)	Nature / Share	Our Area (msf)	Product / Category	Target Launch	Branding	Partner / Remarks
	Mumbai	Worli	2	1.8	JV - 50% ⁽¹⁾	0.9	High-rise, Ultra luxury	FY2023	BLU Estate & Club – Phase 2	Blackstone, Inc.
	Mumbai	Thane	7	2.1	Owned	2.1	High-rise, Luxury	FY2023	One Indiabulls Thane - Phase 2	Phased launches
slind	Gurugram	Sector 104	25	1.1	Owned	1.1	Residential	FY2023	One Indiabulls	Re-launch
Indiabulls	Gurugram	Sector 109	6	0.6	Owned	0.6	Retail / Commercial	FY2023	Indiabulls One 09	-
	Mumbai	Panvel	4	0.8	Owned	0.8	Retail / Commercial	FY2024	-	Sub market Arivali
	Sub-Total		44	6.4		5.5				
	Mumbai	Juhu	3	0.5	JDA - 65%	0.3	Low-rise, Ultra luxury	FY2023	Embassy Bayview	Naman Group
X s	Bengaluru	Airport Road	2	0.3	JV - 50%	0.1	High-rise, Mid- end	FY2023	Serene Amara at Embassy Springs	Columbia Pacific Communities
Embassy	Bengaluru	Whitefield	4	0.5	JDA - 68%	0.4	Commercial	FY2023	Embassy Prism	-
ū	Bengaluru	Airport Road	2	0.2	JV - 50%	0.1	High-rise, Mid- end	FY2024	-	Columbia Pacific Communities
	Sub-Total		11	1.5		0.9				

Amongst the Largest Developers: Size and Scale to Drive Growth





Source: Anarock Research

Notes: Figures are rounder off to nearest integer

Includes ~0.3 msf near-completed residential inventory of Sky Forest Project in MMR. Refer "Notes" on page 3 for further details on Sky Forest project ownership

²⁾ Includes delivered, under construction and planned projects

³⁾ Includes under construction and planned projects







Residential Development

- Completion & Sales of ~2.4 msf⁽¹⁾ of OC / near completed projects, key projects being Sky Forest⁽¹⁾, Golf City & Mega Mall
- Ramp-up ongoing developments of ~7.8 msf
- Collect sold receivables of ~₹1,190 Cr⁽¹⁾

- Completion & sales of ~3.0 msf of OC / near completed / ongoing projects, key projects being Embassy ONE, Lake Terraces, Boulevard & Grove
- Collect sold receivables of ~₹997 Cr

Land Reserves / Commercial Development

- Access to land reserves provides significant development potential across cities
- Monetize identified land parcels of ~₹580⁽²⁾ Cr to recycle capital and fuel growth
- Launch & begin development of ~0.4 msf office space at Embassy Prism, Bengaluru
- Explore conversion of part of 42.5 msf commercial development into residential; helps in quick realisation of cashflows

New Launches

- Launch ~6.4 msf (Indiabulls share ~5.5 msf) of planned residential & commercial projects spread across Mumbai & Gurugram
- Launch ~1.5 msf (Embassy share ~0.9 msf) of planned residential & commercial projects spread across Mumbai & Bengaluru

Inorganic Growth Opportunities

- Focus on asset light growth strategies using JDA/JV/Development fee management models
- Focus on more asset light growth strategies using JDA/JV/Development fee management models

Note: Figures as of December 31, 2021

Board and Leadership Team





K. G. Krishnamurthy

Independent Director & Non-Executive Chairman

- ▶ 30+ Years Experience
- ► Former Managing Director & CEO of HDFC Property Ventures Limited
- ▶ Board Member of Booker India Ltd (A TATA and TESCO Enterprise), JM Financial Credit Solutions Ltd, Ajmera Realty & Infra India Ltd, Vascon Engineers Ltd, MMK Toll Road Private Ltd, Shriram Properties Ltd and Puravankara Ltd
- ▶ Appointed as an Independent Director of Indiabulls effective Nov 9, 2021, and as the Non-Executive Chairman of the Board effective February 1, 2022



Mehul Johnson

Joint Managing
Director

- ▶ 20+ Years Experience
- ▶ With Indiabulls since its inception and been involved with planning, design, sales and new business development
- ► Chairman of Corporate Social Responsibility Committee, Risk Management Committee & Operations Committee, and is on the Board of various Indiabulls Group entities



Sachin Shah
President

- ▶ 20+ Years Experience
- ▶ Former Chief Investment Officer of Embassy REIT, where he oversaw \$1.3 bn acquisition & raised fresh equity of \$501 mm
- ▶ Prior to Embassy REIT, Mr. Shah was a key person at Samsara Capital, where he managed funds on behalf of U.S. and U.K. institutional investors, fund-of-funds and family offices, investing in Indian real estate
- ▶ Mr. Shah was also with Starwood Capital Group, as VP Acquisitions. Prior to that, he also worked at The Blackstone Group
- MBA from Harvard Business School and Bachelor in Science from Babson College


Merger – Steps to Completion



SN.	Particulars	Status
1	Approval of the Scheme and share swap ratio by respective Board of Directors	✓
2	Filing of the draft Scheme with the Indian Stock Exchanges / SEBI for obtaining their NOC	✓
3	Notification of the Merger Transaction to the CCI for its approval	✓
4	Receipt of "No Objection Letter" from Indian Stock Exchanges and receipt of the CCI Approval	✓
5	Filing of the scheme application with NCLT Bengaluru & Chandigarh	✓
6	NCLT Chandigarh - Order by the Tribunal dispensing meeting of secured and unsecured creditors of IBREL and directions for convening the meeting of IBREL shareholders	✓
7	NCLT Bengaluru - Order by the Tribunal dispensing all meetings of secured & unsecured creditors and shareholders of Amalgamating Group	✓
8	IBREL Shareholders' meeting on Feb 12, 2022 to approve the Scheme	✓
9	Scrutiny by Regional Director and other departments + final hearing approving the Scheme	Under Process
10	Passing of the tribunal order approving the Scheme and communication of Effective Date and Merger Completion	Under Process

Indiabulls Project Visuals










Indiabulls Project Visuals (Cont'd)












Embassy Project Visuals









Embassy Project Visuals (Cont'd)





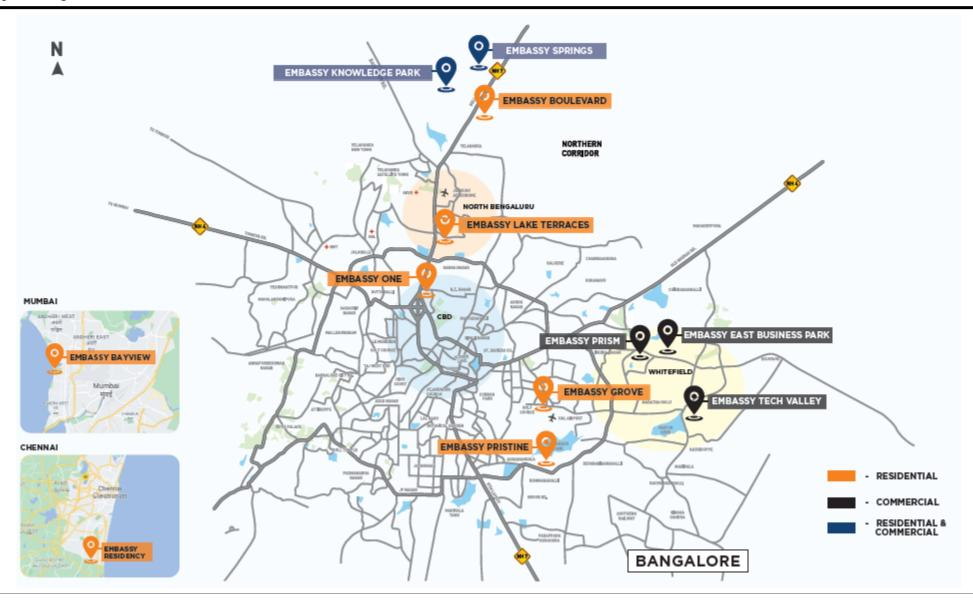






Embassy Project Locations





Portfolio Summary



			Residential				Commercial ⁽⁴⁾	
	OC / Near Completed	msf	Ongoing	msf	Planned	msf		msf
	Blu Estate & Club, Mumbai	0.1	Blu Estate & Club, Mumbai ⁽³⁾	0.9	Indiabulls Golf City, Savroli	3.8	Mega Mall, Jodhpur	0.3
	Sky Forest, Mumbai ⁽²⁾	0.3	Indiabulls Park, Panvel	1.2	Silverlake Villas, Alibaug	0.3	One Indiabulls Park, Vadodara	0.2
	Indiabulls Greens, Panvel	0.1	One Indiabulls, Thane	2.1	Centrum, Indore	2.1	Arivali, Panvel	0.8
Indiabulls ⁽¹⁾	Indiabulls Golf City, Savroli	1.0	One Indiabulls – Sec 104, Gurugram	3.6			Indiabulls One 09 – Sec 109, Gurugram	0.6
iabı	Enigma, Gurugram	0.1						
lnd	Centrum Park, Gurugram	0.1						
	Indiabulls City, Sonepat	0.2						
	Indiabulls Sierra, Vizag	0.1						
	Sub-Total	1.9		7.7		6.1		1.9
	Embassy Grove, BLR	0.3	Embassy ONE, BLR	0.4	Embassy Bayview, Mumbai	0.3	Embassy Prism, BLR	0.4
	Embassy Boulevard, BLR	0.2	Embassy Springs Plots, BLR	0.7	Serene Amara, BLR	0.2	Embassy East Business Park, BLR	8.2
ssy	Embassy Lake Terraces, BLR	0.7	Embassy Edge, BLR	0.2	Embassy Residency, Chennai	1.4	Embassy Springs Commercial, BLR	3.2
Embassy	Embassy Springs Plots, BLR	0.5			Embassy Springs, BLR	1.1	Embassy Tech Valley, BLR	9.2
Ē	Embassy Residency, Chennai	0.1			Embassy Edge, BLR	2.1	Embassy Knowledge Park, BLR	21.6
					Embassy Knowledge Park, BLR	2.5		
	Sub-Total	1.7		1.3		7.8		42.5

Ultra Luxury Projects

Notes: Figures as of December 31, 2021

⁽¹⁾ Includes ~0.3 msf near-completed residential inventory of Sky Forest Project in MMR

⁽²⁾ Refer "Notes" on page 3 for details on project ownership

⁽³⁾ Project is a 50:50 proposed JV with Spero Properties and Services Private Limited (an entity managed by affiliates of Blackstone, Inc.), gross saleable area is ~1.8 msf (4) Embassy commercial projects & Indiabulls – Arivali, Panvel project are planned projects


Appendix

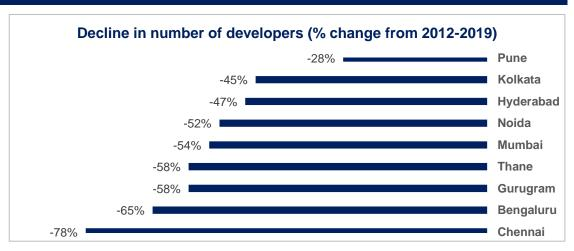
Industry & Market Overview

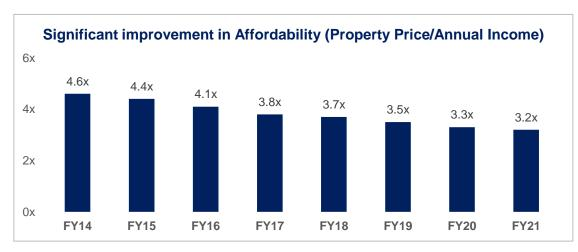
Supportive Macro Factors



India residential sector at the cusp of a cyclical inflection point; consolidation amongst developers, along with the shift towards developers with strong track record for execution









Source: Anarock Research

India Office Market Overview

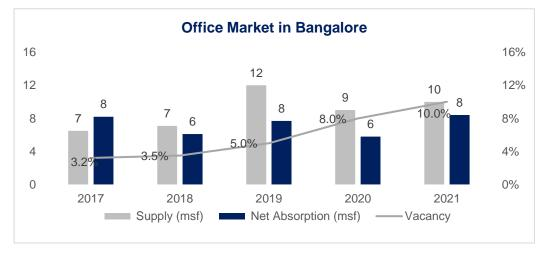


Office supply has averaged ~32 msf over the last 5 years on annual basis; interest from global PE players continues; prevailing cap rates are ranging between 7.5 and 8.5%

- India office market witnessed significant growth over past few years, until COVID-19 pandemic in 2020. H1 2020 witnessed low leasing activity, with H2 witnessing gradual improvement
- Further, 2021 has shown an overall improvement in net absorption and net supply over the levels of 2020. Going forward, occupier sentiments are expected to improve with relatively higher absorption and stabilized vacancy levels
- Office sector has performed well on the back of strong market fundamentals, sustained growth of the IT and ITeS sector with absorption being led by IT companies & Global Captive Centres(GCCs). IT companies are reporting strong earnings with record hiring plans to service their robust order books
- Along with the traditional occupants like IT companies and GCCs, emergence of other sectors as office occupiers and increasing organized investment environment has also helped in bolstering the office demand. India added 44 unicorns in 2021; compared to 37 unicorns in the last 10 years. Flexible workspaces have also been increasing their presence across markets
- Institutional interest in the space has continued to remain stable as sovereign wealth funds / pension funds like GIC, QIA, ADIA, CPPIB and APG are active in India with their platforms to buy/invest in stabilized office assets
- Institutional ownership has led to higher standards of corporate governance and use of best-in-class market practices for operations and asset management

Embassy provides significant development potential in the largest commercial market in India, Bengaluru



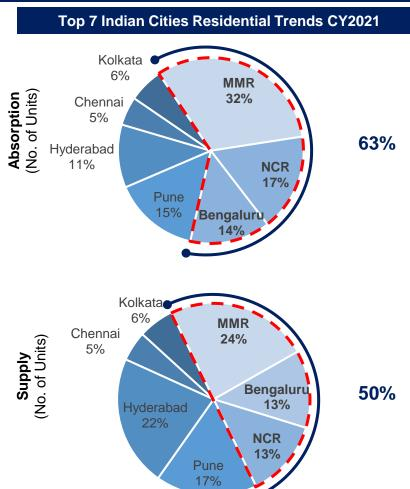


India Residential Market Overview



In CY2021, Indiabulls & Embassy has a presence in the key markets of MMR, NCR & Bengaluru, which contributed 63% of pan-India residential absorption

- ▶ Existing pipeline of 10.6 msf in MMR, a key core market, with high barriers to entry due to limited land availability, high prices of land and a complex regulatory and approval processes required for developing a project
- ▶ 10.8 msf of potential residential pipeline through incoming assets of Embassy
- ▶ MMR and NCR, owing to its geographical expanse, has always been the major contributor to Indian residential sector, both in terms of supply as well as absorption with Bangalore closely catching up in recent times
- ▶ Especially MMR and Bengaluru have witnessed moderate appreciation in annual average capital values with healthy overhang in terms of months. This trend is expected to continue for next few years which in turn is expected to strengthen the investor confidence for these geographies
- ▶ These cities offers adequate economic opportunities across sectors such as IT/ITeS, BFSI, R&D, manufacturing, etc. to in-migrating population from surrounding areas and other cities across India which is significantly contributing to the healthy absorption numbers
- ▶ Indiabulls and Embassy plan to expand and strengthen their exiting footprints in these three cities



Source: Anarock Research

Indiabulls Overview





Particulars (# Cr)	Catagony		Area (msf)		Sold	Average	Pending
Particulars (₹ Cr)	Category -	Saleable	Sold	Unsold	Receivables	Selling Price	Costs
OC Received							
Blu Estate & Club, Worli	Residential	1.4	1.4	0.0	(67)	29,853	-
Indiabulls Greens, Panvel	Residential	3.8	3.8	0.0	3	4,557	-
Indiabulls Golf City, Savroli	Residential	0.9	0.5	0.4	61	2,825	12
Enigma, Gurugram	Residential	1.8	1.7	0.0	92	4,821	36
Centrum Park, Gurugram	Residential	2.1	2.0	0.1	18	3,284	19
Mega Mall, Jodhpur	Commercial	0.6	0.3	0.3	85	3,646	18
Indiabulls City, Sonepat	Residential	1.8	1.5	0.3	9	1,000	13
One Indiabulls Park, Vadodara	Commercial	0.2	0.1	0.2	5	4,577	1
Near Completed Projects							
Blu Estate & Club, Worli	Residential	0.0	0.0	0.0	-	29,853	31
Indiabulls Greens, Panvel	Residential	0.4	0.3	0.1	47	4,557	2
Indiabulls Golf City, Savroli	Residential	0.7	0.2	0.6	22	2,825	55
Indiabulls Sierra Vizag	Residential	0.8	0.8	0.1	58	4,050	55
Sub-Total (A)		14.5	12.5	2.1	331		242
Sky Forest ⁽¹⁾							
Sky Forest, Lower Parel	Residential	1.6	1.3	0.3	859	18,428	279
Sub-Total (B)		1.6	1.3	0.3	859		279
Total (A+B)		16.1	13.8	2.4	1,190		521





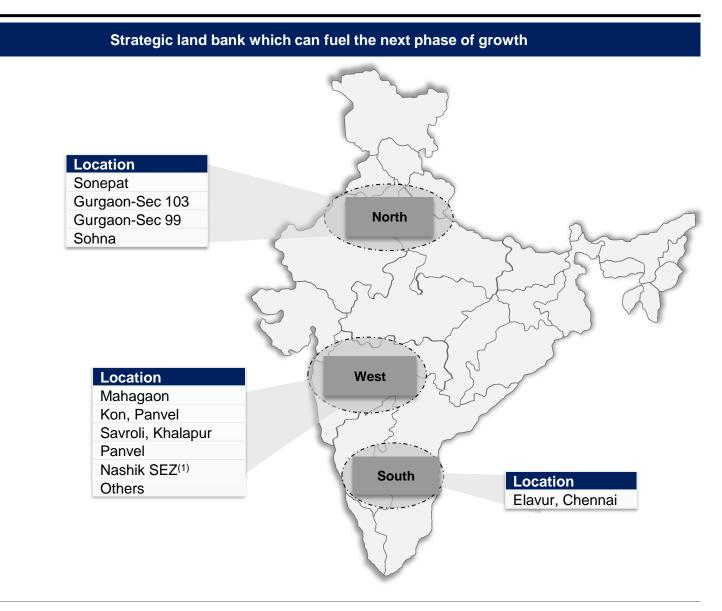
Portioulars (# Cr)	Cotogory		Area (msf)		Sold	Average	Pending	
Particulars (₹ Cr)	Category -	Saleable	Sold	Unsold	Receivables	Selling Price	Costs	
Ongoing Projects								
Blu Estate & Club, Worli ⁽¹⁾	Residential	0.9	0.0	0.9	-	29,853	907	
Indiabulls Park, Panvel	Residential	4.8	3.7	1.2	1,167	4,053	1,201	
One Indiabulls, Thane	Residential	2.6	0.5	2.1	299	6,967	1,185	
One Indiabulls, Gurugram	Residential	3.8	0.2	3.6	93	5,361	1,161	
Indiabulls One 09, Gurugram	Commercial	0.5	0.5	0.1	197	4,534	101	
Total		12.6	4.8	7.8	1,755		4,555	
Planned Projects								
Arivali, Panvel	Commercial	0.8						
Indiabulls Golf City, Savroli	Residential	3.8						
Indiabulls One 09, Gurugram	Commercial	0.6						
Silverlake Villas, Alibaug	Residential	0.3						
Centrum, Indore	Residential	2.1						
Total		7.4						

Significant Land Reserves



Considerations

- Land reserves near major metropolitans, among the largest among all listed players
- This allows us to develop projects to take advantage of potential opportunities, without the need to spend time locating and acquiring the land first
- Provides an option to monetize certain land banks in non-core areas with limited potential and enhance our presence in strategic locations



ESG Initiatives



 Free primary healthcare services provided at doorstep to the underprivileged population of urban slums with the assistance of mobile medical vans

Health - Jan Swasthya Kalyan(JSK) Vahika – Mobile Medical Vans



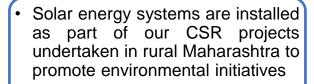
 Conducted educational camps and awarded scholarships to eligible students

Education – IBF Scholarship Programme



 The company has implemented rain water harvesting across its developments

Rain Water Harvesting



Solar Energy Systems



 Initiatives undertaken by Indiabulls foundation to donate covid relief material in association with Gurugram administration

Covid Care Services



 Organic waste management controls are setup across projects to monitor waste management

Organic Waste Treatment



Embassy Group Overview

Embassy Group | Known for Execution Skills and Deep Relationships





Jitendra Virwani – Chairman & MD of Embassy Group

- ✓ Track record of executing +64 msf with over 30+ years sole focus on real estate development
- ✓ Developed commercial IT office park concept in India, having built Embassy Manyata & Embassy TechVillage; 100+ acre IT parks in India
- ✓ Co-sponsored India's first REIT with Blackstone, the largest in Asia Pacific in square feet; marquee investor list in the REIT and roster of multinational tenants
- ✓ Strategic Partnerships with Leading Institutional Investors vis-à-vis Blackstone, Wework, Columbia Pacific Communities to attract equity capital
- ✓ Existing banking relationships with leading financial institutions
- ✓ History of creating professional run companies with strong corporate governance (REIT has a 50% independent director base)

Embassy Group has created value for its partners over the years and is looking to accelerate growth through a public platform



Projects Overview

	Asset	Land	Gr	oss Are	ea	Embassy	Share	Sold	Average	Pending
Launched Residential Projects	Location	Area	Saleable	Sold	Unsold	Nature	Unsold	Receivables	Sales Price	Costs
	(City)	(Acres)	(msf)	(msf)	(msf)		(msf)	(₹ Cr)	(₹ psf)	(₹ Cr)
OC/ Near Completed Projects										
Embassy Pristine, Bellandur	Bengaluru	15	0.9	0.9	-	Owned	0.0	11	-	-
Embassy Residency - Phase 1, Perumbakkam	Chennai	19	1.1	1.1	0.0	JV - 78%	0.0	8	4,240	3
Embassy Grove, Old Airport Road	Bengaluru	8	0.5	0.2	0.3	Owned	0.3	64	20,700	70
Embassy Boulevard, Yelahanka	Bengaluru	51	1.0	0.7	0.2	Owned	0.2	200	16,241	51
Embassy Lake Terraces, Hebbal	Bengaluru	15	2.2	1.1	1.1	JDA - 64%	0.7	88	11,417	118
Embassy Springs Plots, Airport Road	Bengaluru	58	2.8	2.3	0.5	Owned	0.5	201	5,228	361
Total	_	165	8.5	6.3	2.1		1.7	572		602
Ongoing Projects										
Embassy ONE, Bellary Road	Bengaluru	7	0.5	0.1	0.4	Owned	0.4	48	25,350	135
Embassy Springs Town Centre Plots, Airport Road	Bengaluru	18	0.5	0.0	0.5	Owned	0.5	16	5,950	24
Embassy Edge at Embassy Springs - Phase 1, Airport Road	Bengaluru	12	0.9	0.7	0.2	Owned	0.2	361	5,684	264
Embassy Springs Estate Plots, Airport Road	Bengaluru	10	0.2	0.0	0.2	Owned	0.2	-	-	3
Total		47	2.1	0.8	1.3		1.3	425		427

Note: Figures as of December 31, 2021





	Asset	Land	Gross	Embassy	Share
Planned Residential Projects	Location	Area	Saleable	Nature	Saleable
	(City)	(Acres)	(msf)		(msf)
Embassy Bayview, Juhu	Mumbai	3	0.5	JDA - 65%	0.3
Serene Amara at Embassy Springs, Airport Road	Bengaluru	2	0.3	JV - 50%	0.1
Senior Living at Embassy Springs - Phase 2, Airport Road	Bengaluru	2	0.2	JV - 50%	0.1
Embassy Residency - Phase 2, Perumbakkam	Chennai	8	1.4	Owned	1.4
Embassy Springs Row House, Airport Road	Bengaluru	12	0.3	Owned	0.3
Embassy Springs Lakeside Apartments, Airport Road	Bengaluru	15	0.4	Owned	0.4
Embassy Edge at Embassy Springs - Phase 2, Airport Road	Bengaluru	6	0.5	Owned	0.5
Embassy Edge at Embassy Springs - Phase 3 & 4, Airport Road	Bengaluru	20	1.7	Owned	1.7
Embassy Springs Front Parcel, Airport Road	Bengaluru	26	0.4	Owned	0.4
Embassy Knowledge Park Plots, Airport Road ⁽¹⁾	Bengaluru	40	1.0	Owned	1.0
Embassy Knowledge Park Apartments, Airport Road ⁽¹⁾	Bengaluru	14	1.5	Owned	1.5
Total		146	8.2		7.8

	Asset	Land	Gross	Embassy Share	
Planned Commercial Projects	Location	Area	Leasable	Nature	Leasable
	(City)	(Acres)	(msf)		(msf)
Embassy Prism, Whitefield	Bengaluru	4	0.5	JDA - 68%	0.4
Embassy East Business Park, Whitefield - Phase 1(2)	Bengaluru	9	1.4	JV - 20%	0.3
Embassy East Business Park, Whitefield - Phase 2	Bengaluru	51	7.9	Owned	7.9
Embassy Springs Commercial, Airport Road	Bengaluru	26	3.2	Owned	3.2
Embassy Cornerstone Tech Valley, Varthur	Bengaluru	80	12.5	JDA - 74%	9.2
Embassy Knowledge Park, Airport Road ⁽¹⁾	Bengaluru	180	21.6	Owned	21.6
Total		350	47.1		42.5

Note: Figures as of December 31, 2021

⁽¹⁾ Land is undergoing a survey and is pending for final report

⁽²⁾ Proposed joint venture, Embassy's share 20%