# Indiabulls Real Estate Limited

# Q1 FY2023 Investor Update

Aug 12, 2022



### Indiabulls REAL ESTATE

### **Table of Contents**

l.	Overview & Key Highlights	3
II.	Performance Update	9
III.	Appendix	15

# I. Overview & Key Highlights

### **Key Highlights**



### **Q1 FY2023 Operational Updates**

- Net debt : ₹464 Cr
  - Down from ₹1,005 Cr as at Q4 FY2022
  - Estimated Collection of ₹600 Cr from sold inventory (net of project costs) & ₹500 Cr from Land Sale in next 12 months
  - 0.18x debt to equity
- Project Net Surplus : ₹8,566 Cr
  - Net Surplus ₹1,749 Cr, from OC / near completed inventory
  - Pending costs of ₹513 Cr on OC / near completed projects fully covered through sold receivables with ~2.5x cover
- Pre-sales (Q1 FY2023): ₹297 Cr
  - More than 97% inventory in key projects sold out (Blu, Sky forest, Thane Phase1, Engima & Centrum)
  - Immediate upcoming launches (subsequent phases of Blu, Thane, Panvel Arivali & Sector 104 Gurugram)-Refer Slide 12

### **Other Update**

• Merger with Embassy in final stages of NCLT review – next hearing in Chandigarh scheduled on 8<sup>th</sup> Sep, 2022.



Area (Acres)

1,856

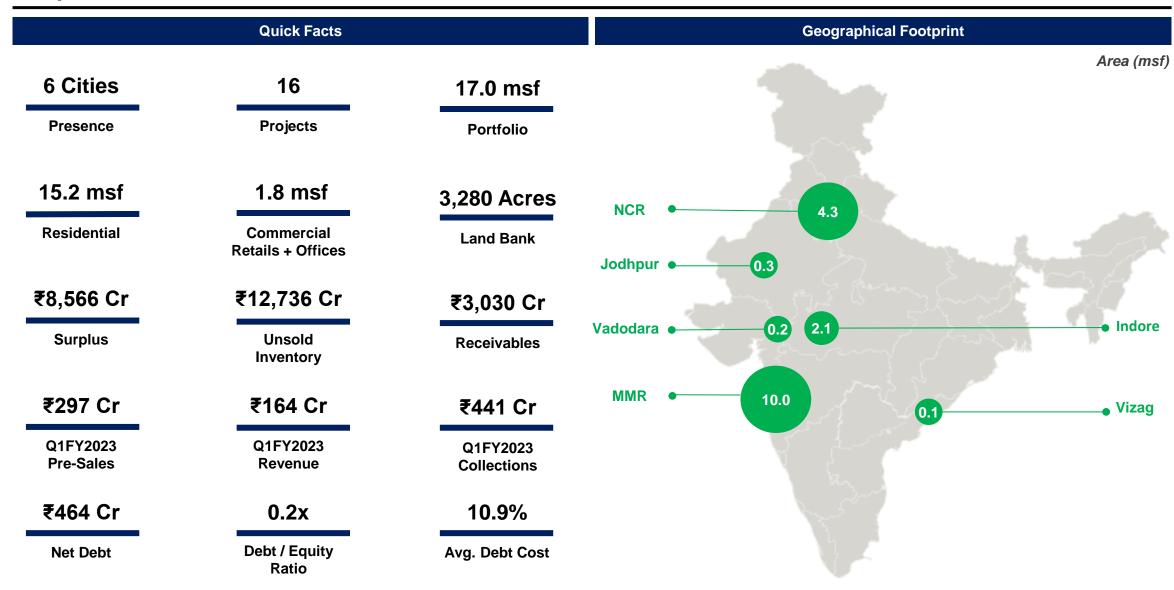
1,424

	li	ndiabulls Real Es	state Limited	
Completed <sup>(1)</sup>		Develor	oment	Land Bank
Projects	Net Surplus (₹ Cr)	Development	Net Surplus (₹ Cr)	Land Bank
Blu Estate & Club	163	Under Construction	5,270	Mumbai, NCR & Chennai
Sky Forest <sup>(2)</sup>	949	Planned	1,547	Nashik SEZ <sup>(3)</sup>
ndiabulls Greens	43	Total	6,817	
Indiabulls Golf City	331		I	
Enigma	34			
Centrum Park	1			
Mega Mall	144			
One Indiabulls Park	59			
Indiabulls City	9			
Indiabulls Sierra	21			
Total	1,749			

### Total Net Surplus from Projects is ₹ 8,566 Cr



### **Snapshot**

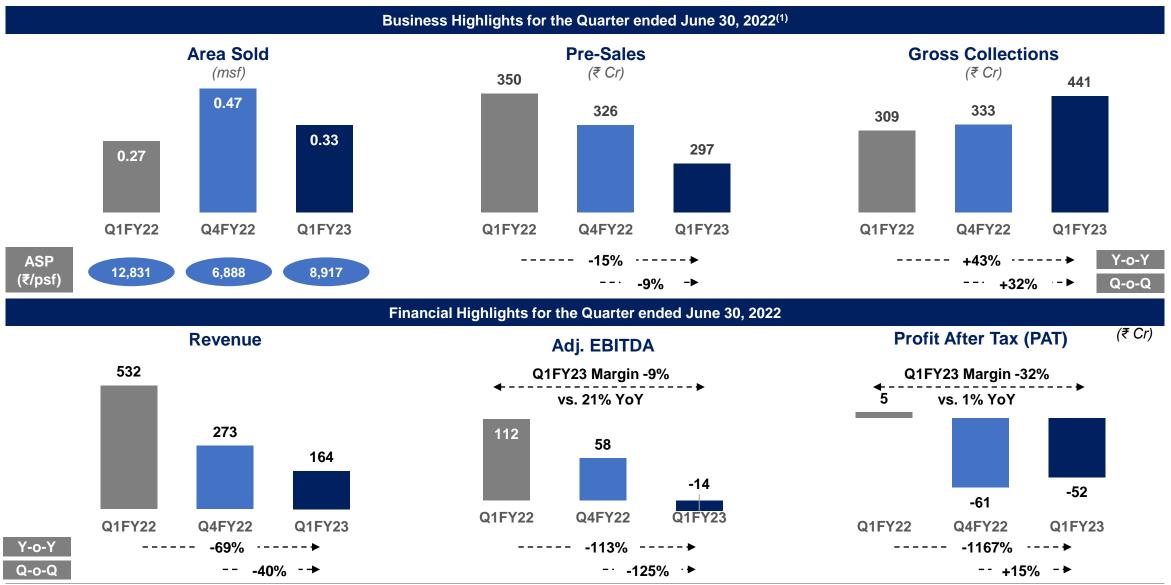


Notes: Each project, exclusive of phases is counted as a single project

(1) Above figures include Sky projects. Refer "Notes" on page 23 for further details on Sky projects ownership



### **Business & Financial Highlights**



Notes: (1) Above figures include Sky projects. Refer "Notes" on page 23 for further details on Sky projects ownership





• Proposed scheme for amalgamation of NAM Estates & Embassy One Commercial Property Developments into the Company is underway :

Approval of the Scheme & Share swap ratio by respective Board of Directors	$\checkmark$
"No Objection Letters" from Indian Stock Exchanges (post review by SEBI) and CCI	✓
Filing of the scheme application with NCLT Bengaluru (Embassy) & Chandigarh (IBREL)	✓
NCLT Bengaluru – Dispensing all meetings of shareholders, secured and unsecured creditors for Embassy	~
NCLT Chandigarh – Dispensing meeting of secured & unsecured creditors and directions for convening meeting of IBREL shareholders	✓
IBREL Shareholders approved the scheme on February 12, 2022	~
NCLT Bengaluru final hearing over	$\checkmark$
NCLT Chandigarh final hearing	Scheduled- 8 <sup>th</sup> Sep, 2022

# **II. Performance Update**

### Q1 FY2023 Performance



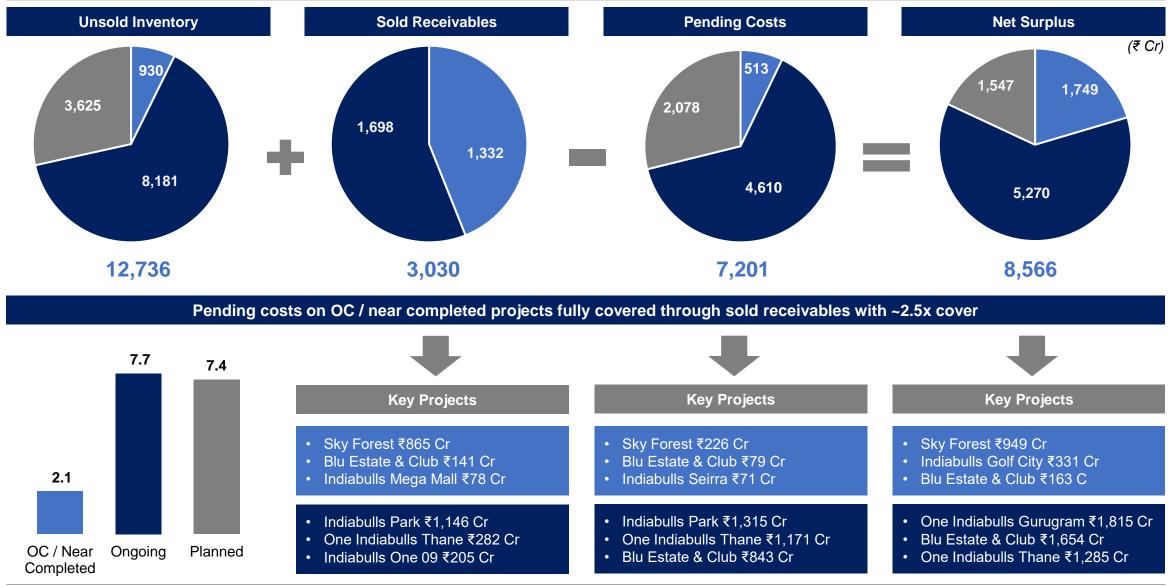
Projects	Area Sold (msf)	Average Sales Price (≹ psf)	Pre-Sales (₹ Cr)	Collections (₹ Cr)	Construction Spends (₹ Cr)	Area Delivered (msf)
Blu Estate & Club, Worli	0.01	29,173	38	35	34	-
Sky Forest, Lower Parel <sup>(1)</sup>	0.09	16,784	152	271	36	1.61
Indiabulls Greens, Panvel	0.10	5,304	56	51	45	-
One Indiabulls, Thane	0.01	9,527	7	27	13	-
Enigma, Gurugram	0.05	4,598	22	29	6	-
Indiabulls Golf City, Savroli	0.02	3,196	6	4	4	-
Centrum Park, Gurugram	0.02	3,007	7	9	5	-
Mega Mall, Jodhpur	0.00	4,321	2	7	7	-
Indiabulls City, Sonepat	0.01	1,667	2	5	1	-
Indiabulls One 09, Gurugram	0.01	4,680	6	1	3	-
Others	-	-	-	3	21	-
Total	0.33	8,917	297	441	175	1.61

Note:

(1) Refer "Notes" on page 23 for further details on Sky projects ownership



### **Surplus Walk**



# Indiabulls REAL ESTATE

### **Upcoming Launches**

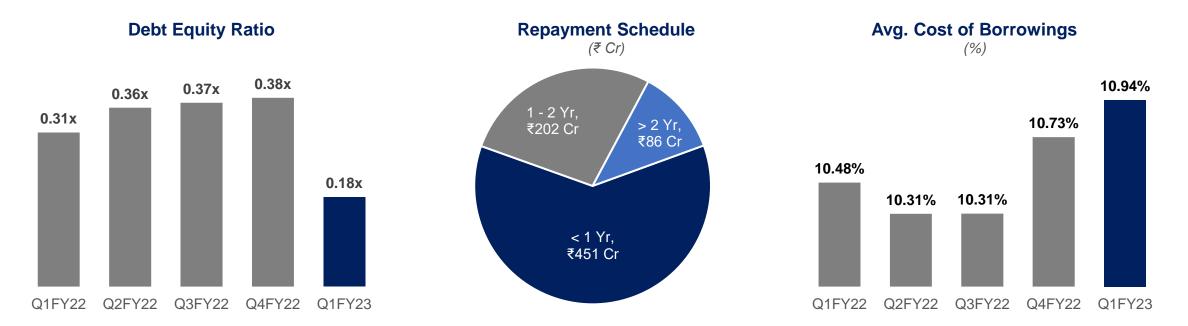
Location	Micro-market	Land (Acres)	Total Area (msf)	Nature / Share	Our Area (msf)	Est. GDV (₹ Cr)	Product / Category	Target Launch	Branding	Partner / Remarks
Mumbai	Worli	2	1.8	JV - 50% <sup>(1)</sup>	0.8	2,497	High-rise, Ultra luxury	FY2023	BLU Estate & Club – Phase 2	Blackstone, Inc
Mumbai	Thane	7	2.1	Owned	2.1	2,180	High-rise, Luxury	FY2023	One Indiabulls Thane - Phase 2	Phased launches
Gurugram	Sector 104	25	1.1	Owned	1.1	880	Residential	FY2023	One Indiabulls	Re-launch
Gurugram	Sector 109	6	0.6	Owned	0.6	480	Retail / Commercial	FY2024	Indiabulls One 09	-
Mumbai	Panvel	4	0.8	Owned	0.8	606	Retail / Commercial	FY2023	-	Sub market Arivali
Sub-Total		44	6.4		5.4	6,643				

Notes: Upcoming launches includes ongoing & planned projects intended to be launched / re-lauch up to FY2024 (1) Project is a 50:50 proposed JV with Spero Properties and Services Private Limited (an entity managed by affiliates of Blackstone, Inc.)



### **Debt Profile**

Particulars (₹ Cr)	Q1FY22	Q2FY22	Q3FY22	Q4FY22	Q1FY23
Gross Debt	1,122	1,280	1,287	1,310	739
Less: Cash & Cash Equivalents	251	292	324	305	275
Net Debt	871	988	963	1,005	464
Total Equity	3,617	3,529	3,516	3,426	4,171



Indiabulls REAL ESTATE

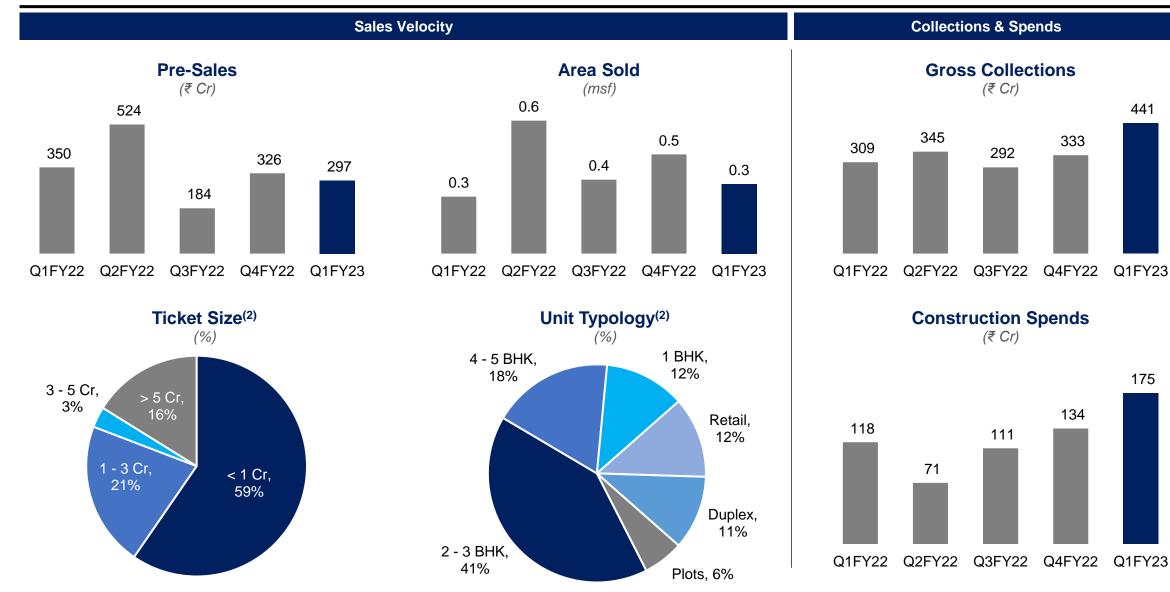
### Debt Walk

Particulars (₹ Cr)	Q1FY23	Q4FY22	Q1FY22
Opening Net Debt [A]	1,005	963	1,007
Inflows			
Collections (net of refunds)	(40)	271	379
Proceeds from Disposal of Assets	104	-	-
QIP Proceeds	865	-	-
Other Misc. Receipts	8	-	-
Subtotal [B]	937	271	379
Outflows			
Construction Spends	175	134	119
Customer/Marketing Cost	33	43	50
Overheads	56	40	36
Finance Cost	59	41	47
Taxes	9	26	5
Subtotal [C]	332	284	257
Net Movement for the Period $[D = B - C]$	605	(13)	122
Adjustment (Ind-AS) [E]	(64)	(29)	14
Closing Net Debt [A – D – E]	464	1,005	871

# III. Appendix



### **Operations Velocity**



Notes: Above figures include Sky projects. Refer "Notes" on page 23 for further details on Sky projects ownership (1) Represents two-year data for the period ended FY2021 & FY2022



### **Significant Land Reserves**

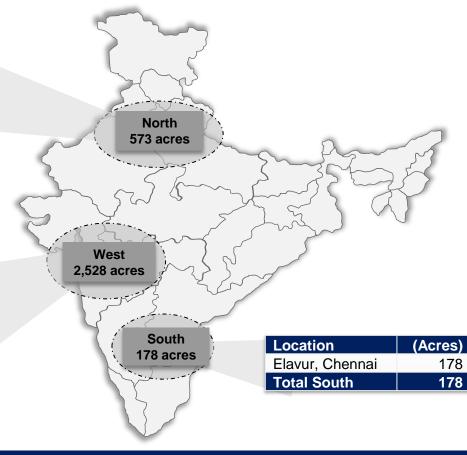
### Considerations

- Total of 3,280 acres, near major metropolitans, the largest among all listed players
- This allows us to develop projects to take advantage of potential opportunities, without the need to spend time locating and acquiring the land first
- Provides an option to monetize certain land banks in non-core areas with limited potential and enhance our presence in strategic locations

#### Strategic land bank which can fuel the next phase of growth

Location	(Acres)
Sonepat	28
Gurgaon-Sec 103	18
Gurgaon-Sec 99	7
Sohna	520
Total North	573

Location	(Acres)
Mahagaon	218
Kon, Panvel (Greens)	16
Savroli, Khalapur	248
Panvel – Others	347
Others	275
SEZ Nashik <sup>(1)</sup>	1424
Total West	2,528



Total Land	Cost of Land	Amount Paid	Balance Payable
(Acres)	(₹ Cr)	(₹ Cr)	(₹ Cr)
3,280	535	535	-



## **Projects Overview**

Doutioulous /J.Cu)	Ostomore	Area (msf)		ASP <sup>(1)</sup>	Unsold	Sold	Pending	Net	
Particulars (₹ Cr)	Category	Saleable	Sold	Unsold	(₹/psf)	Inventory	Receivables	Costs	Surplus
OC Received									
Blu Estate & Club, Worli	Residential	1.4	1.4	0.0	27,000	101	141	79	163
Indiabulls Greens, Panvel	Residential	4.1	4.1	0.0	5,000	3	41	1	43
Indiabulls Golf City, Savroli	Residential	0.9	0.6	0.3	3,500	117	48	11	154
Enigma, Gurugram	Residential	1.8	1.8	0.0	4,800	-	63	34	30
Centrum Park, Gurugram	Residential	2.1	2.1	0.0	3,000	7	8	14	1
Mega Mall, Jodhpur	Commercial	0.6	0.4	0.3	3,100	78	78	12	144
Indiabulls City, Sonepat	Residential	1.7	1.6	0.2	1,000	18	3	12	9
One Indiabulls Park, Vadodara	Commercial	0.2	0.1	0.2	3,300	55	4	0	59
Near Completed Projects									
Indiabulls Golf City, Savroli	Residential	0.7	0.1	0.6	3,500	207	23	53	177
Indiabulls Sierra Vizag	Residential	0.8	0.7	0.1	3,900	35	57	71	21
Sub-Total (A)		14.5	12.8	1.7		621	467	287	801
Sky Forest <sup>(2)</sup>									
Sky Forest, Lower Parel	Residential	1.6	1.4	0.2	16,900	309	865	226	949
Sub-Total (B)		1.6	1.4	0.2		309	865	236	949
Total (A+B)		16.1	14.3	1.9		930	1,332	513	1,749

Notes:

ASP (Average Sales Price) – Average of the sales price at a project for six months ended June 30, 2022, rounded off to nearest hundred
Refer "Notes" on page 23 for further details on Sky projects ownership



## **Projects Overview (Cont'd)**

Particulars (7 Cr)	Catagory	Area (msf)		Price <sup>(1)</sup>	Unsold	Sold	Pending	Net	
Particulars (₹ Cr)	Category -	Saleable	Sold	Unsold	(₹/psf)	Inventory	Receivables	Costs	Surplus
Ongoing Projects									
Blu Estate & Club, Worli <sup>(2)</sup>	Residential	0.8	-	0.8	30,000	2,497	-	843	1,654
Indiabulls Park, Panvel	Residential	4.8	3.7	1.1	5,000	571	1,146	1,315	402
One Indiabulls, Thane	Residential	2.6	0.5	2.1	10,500	2,174	282	1,171	1,285
One Indiabulls, Gurugram	Residential	3.8	0.2	3.6	8,000	2,910	66	1,161	1,815
Indiabulls One 09, Gurugram	Commercial	0.5	0.5	0.0	6,000	29	205	120	113
Total		12.5	4.8	7.7		8,181	1,698	4,610	5,270
Planned Projects									
Arivali, Panvel	Commercial	0.8	-	0.8	8,000	606	-	238	368
Indiabulls Golf City, Savroli	Residential	3.8	-	3.8	4,000	1,500	-	950	550
Indiabulls One 09, Gurugram	Commercial	0.6	-	0.6	8,500	480	-	283	197
Silverlake Villas, Alibaug	Residential	0.3	-	0.3	12,000	312	-	150	162
Centrum, Indore	Residential	2.1	-	2.1	3,500	726	-	457	270
Total		7.4	-	7.4		3,625	-	2,078	1,547

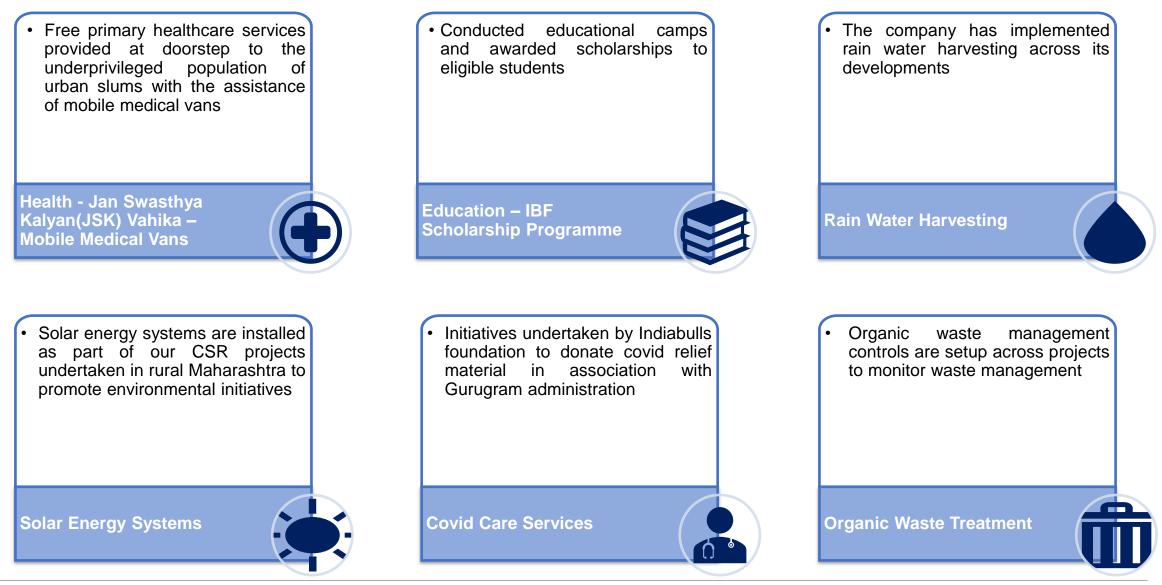
Notes:

(1) Management Estimates

(2) Project is a 50:50 proposed JV with Spero Properties and Services Private Limited (an entity managed by affiliates of Blackstone, Inc.), gross saleable area is ~1.8 msf

### **ESG** Initiatives





### **Project Visuals**









### **Project Visuals (Cont'd)**





# Centrum Park, Gurugram







### **Notes & Glossary**



#### Notes:

- ▶ All figures in this presentation are as of June 30, 2022 unless otherwise stated
- Figures has been rounded off to nearest single decimal / integer for ease of presentation
- > Area (msf) represents unsold residential saleable area including commercial area sold on strata sale basis / leasable commercial area unless otherwise stated
- The ownership of the Sky projects is with IPPL, which is currently owned by certain third parties. However, IBREL has a right to purchase Sky projects, through purchase of IPPL from its current owners. Further, pursuant to and in terms of the on-going composite scheme of merger between Embassy and IBREL, on completion of agreed share swap arrangement and effectiveness of the Scheme, subject to regulatory approvals, IPPL shall become 100% subsidiary of IBREL, and thus Sky projects shall be transferred to IBREL. Even if the merger is not consummated, IBREL retains the right to purchase IPPL, as stated above

#### Key Terms and Definitions:

- 1. ₹ / Rs. Indian Rupees, the legal currency of the Republic of India
- 2. Adjusted EBITDA = EBITDA after grossing up of finance cost included in cost of project
- 3. AIF Alternative investment funds, as defined and registered under the SEBI (AIF) Regulations, 2012
- 4. Area Delivered The category of "completed" projects including residential or commercial projects where occupancy certificates have been received from the competent authority for significant majority of units with respect to towers or buildings in the project and the process of handover of such units has commenced
- 5. ASP (Average Sales Price) Average of the sales price at a project for the reporting period / six months ended June 30, 2022, as the case may be. In case of no recent sales, ASP refers to the latest transacted price and in case of planned projects, refers to the management estimated sales price
- 6. BLR Bengaluru
- 7. CCI Competition Commission of India
- 8. Collections Represents gross collections including collections towards residential and commercial units and land, other charges, rebates given to customers, indirect taxes and facility management charges
- 9. CR Crore, equal to 10 million
- 10. CSR Corporate Social Responsibility
- 11. Embassy NAM Estates Pvt Ltd, Embassy One Developers Pvt Ltd, Summit Developments Pvt Ltd, Embassy East Business Park Pvt Ltd and EOCDPL (together, the "Amalgamating Group") with its subsidiaries
- 12. Financial year or FY Period of 12 months commencing on April 1 of a year & ending on March 31 of the next year
- 13. HR Human Resources
- 14. IBREL/Indiabulls Indiabulls Real Estate Limited together with its subsidiaries
- 15. Indian Stock Exchanges BSE and NSE, taken together
- 16. IPPL Indiabulls Properties Private Limited
- 17. JDA Joint Development Agreement
- 18. JV Joint Venture
- 19. MMR / Mumbai Metropolitan Region Mumbai along with satellite cities of Thane, Navi Mumbai, Panvel, etc.
- 20. MSF Million square feet
- 21. NCLT National Company Law Tribunal
- 22. NCR National Capital Region, comprising satellite cities of Delhi including Gurgaon, Noida, Sonepat etc.

- 23. Near Completed Projects Development in the last mile of finishing, OC for which is expected within 12 months
- 24. Net Debt Total external borrowings excluding related intercompany payables less cash & cash equivalents
- 25. Net Surplus = Pending Collections from Area Sold + Value of Unsold Inventory Pending Construction Cost
- 26. NOC No Objection Certificate
- 27. OC Occupancy Certificate
- 28. Ongoing Projects Projects / phases where active design & planning / construction work has commenced
- 29. Pending Costs Estimated construction costs (incl. statutory cost) yet to be incurred to complete the project
- 30. Planned Projects Projects where active design & planning work has not yet commenced
- 31. Pre-sales Refers to the value of gross active residential and commercial units and land sold (net of taxes) during a period where the booking amount has been received
- 32. PSF Per square feet
- 33. QIP Qualified institutions placement under Chapter VI of the SEBI ICDR Regulations
- 34. Saleable Area Saleable Area for our residential properties shall mean the total carpet area in relation to each project along with appropriate loading to adjust for common areas, service and storage area parking area, area for amenities and other open areas
- 35. SEBI Securities and Exchange Board of India
- 36. SEZ Special Economic Zones
- 37. Sky Projects includes Sky & Sky Forest projects
- 38. Sold Receivables Amount pending to be received for booked / sold area for which invoices are generated / yet to be generated and are net of taxes & refunds. Also includes billed and unbilled receivables which are not due
- 39. Unsold Inventory represents estimated value of Unsold residential saleable area including commercial area sold on strata sale basis
- 40. Vizag Visakhapatnam
- 41. VS-Versus

### Disclaimer



This presentation ("Presentation") does not constitute a prospectus, offering memorandum or an offer, or a solicitation of any offer, to purchase or sell any securities.

This presentation should not be considered as a recommendation that any investor should subscribe for or purchase any securities of Indiabulls Real Estate Limited ("**Company**") or its existing or future subsidiaries (collectively, the "**Group**") and should not be used as a basis for any investment decision.

This document contains certain future expectations and other forward-looking statements based on current expectations of Group's management. All forward looking statements are subject to risks, uncertainties and assumptions that could cause actual results, performances or events to differ materially from the results contemplated by the relevant forward-looking statement. These risks and uncertainties include the effect of economic and political conditions in India and outside India, volatility in interest rates and in securities markets, new regulations and government policies, the general state of the Indian economy, any delay in Merger and the management's ability to implement the company's strategy that might impact the Group's general business plans, its future financial condition and growth prospects.

The information contained in this presentation is only current as of its date. The Group doesn't undertake any obligation to update these forward-looking statements and will not update you in the event the information in the presentation becomes stale. Moreover, both express or implied representation or warranty is made as to, and no reliance should be placed on, the accuracy, fairness or completeness of the information presented or contained in this presentation. None of the Group or any of its affiliates, advisers or representatives accept any liability whatsoever for any loss howsoever arising from any information presented or contained in this presentation. Furthermore, no person is authorized to give any information or make any representation which is not contained in, or is inconsistent with, this presentation. Any such extraneous or inconsistent information or representation, if given or made, should not be relied upon as having been authorized by or on behalf of the Group.

## **Thank You**

Website: www.indiabullsrealestate.com | Email: investor.relations@indiabulls.com | Office: +91 22 6189 9600

Corporate Office: WeWork Vaswani Chambers, 3<sup>rd</sup> Floor, 264/265, Dr. Annie Besant Road, Worli, Mumbai – 400030 Registered Office: WeWork, Blue One Square, 1<sup>st</sup> floor, Office No 01-1001, Udyog Vihar Phase 4 Rd, Gurugram, Haryana – 122016