Indiabuls REAL ESTATE

Indiabulls Real Estate Limited

Investor Presentation

07th August, 2021

Financial Performance



Key Financial Highlights: Q1 FY22

IBREL Consolidated	Q1 FY22	Q1 FY21
Total Revenues (₹ Cr)	532.0	95.0
Expenses (₹ Cr)	510.7	186.0
PBT (₹ Cr)	21.3	-91.0

Sales & Collections: Q1 FY22

Particulars	Q1 FY22	Q1 FY21
New Sales (₹ Cr)	350	20
Gross Collection (₹ Cr)	309	64

Business Update



- During the quarter, on account of changes in the Development Control Regulations, the Company is eligible for
 - In Mumbai additional saleable area of 0.73 Mn sqft in Blu over existing area of 12 acres of land - aggregating to Net Surplus of ₹ 2,755 Cr for the company (This is excluding the additional share in area that will be available to Blackstone for their tower in the complex)
 - In Thane additional saleable area of 0.98 Mn sqft over existing area of 7.22 acres of land aggregating to Net Surplus of ₹ 1,016 Cr for the company.

This Net Surplus of ₹ 3,771 is new addition. Total Net surplus is ₹ 14,258 Cr and details of the same are shown in the subsequent slides.

 Consolidated debt of the Company net of cash and liquid investments is ₹ 1,088 Cr as on Jun 30, 2021 vs ₹ 2,025 Cr as on Mar 21, 2020, reduction of ~50%.

Completed Inventory & Total Net Surplus from Ongoing Projects REAL ESTATE

- Total Net Surplus from completed inventory and projects that are currently ongoing is ₹14,258 Cr, an increase of 36%.
- Total sold receivables and completed/near completed inventory in hand is ₹3,612 Cr.
- Area of completed inventory is 5.5 Mn sq. ft. and area under development of ongoing projects is 26.8 Mn sq. ft.
- Company has 1,929 acres of fully paid land bank spread across Mumbai, NCR, Chennai. As Government positions India as an attractive manufacturing destination, 1,424 acres of additional Nashik SEZ land can provide a significant impetus to asset monetization.

Infrastructure Impetus



- Blu Estate & Club, Worli Abutting the Acharya Atre Station (Colaba-Seepz Metro corridor)
- Gurgaon Projects located on NH8 and Dwarka Expressway (awarded National Highway Status)
- One Indiabulls Thane close to proposed Metro Station (Wadala-Kasavadavali corridor) and major arterial roads (Eastern Expressway & Ghodbunder Road)
- Panvel close to Navi Mumbai International Airport & to South Mumbai via proposed Mumbai Trans Harbour Link



Indiabulls Real Estate Limited Completed with OC **Near Completion** Development Net Area Net Area Area Net Surplus **Projects** (Mn. sq. Surplus **Projects** (Mn. Surplus **Development** (Mn. (₹ Cr) sq. ft.) ft.) (₹ Cr) (₹ Cr) sq. ft.) Blu Estate & Club 320 Blu Estate & Club 0.1 197 0.1 Under Construction 15.5 4,913 Indiabulls Greens Indiabulls Greens 0.1 24 0.4 85 6,394 Planned 10.0 Indiabulls Golf City 0.5 227 0.7 208 Indiabulls Golf City Total 25.5 11,307 Enigma 0.6 51 86 Enigma 0.4 Indiabulls Sierra 0.8 28 36 Centrum Park 0.3 569 Total 2.6 0.6 201 Mega Mall One Indiabulls Park 0.2 66 Indiabulls City 0.7 52 Office Rental Portfolio Land Bank 2.9 1,010 Total Area Net Area Land Bank Surplus Rental (Mn. sq. (Acres) **Total Net Surplus from Ongoing** ft.) (₹ Cr) Projects is ₹ 14,258 Mumbai, NCR & Chennai 1,929 Under 1,372 1.3 Nashik SEZ 1,424 Development



Projects	Fire NOC	Building Plan	Environment Clearance	Airport NOC	
Owned Office Portfolio	•	•			
Commercial, Gurugram Sec 106		Land Development License in Place			
Development Portfolio	•				
Blu Estate & Club, Mumbai	✓	✓	\checkmark	\checkmark	
Indiabulls Greens, Panvel	~	✓	\checkmark	\checkmark	
Indiabulls Golf City, Savroli	~	~	\checkmark	NA	
One Indiabulls Thane	✓	✓	\checkmark	NA	
Enigma, Gurugram	~	~	\checkmark	\checkmark	
One Indiabulls Gurugram	✓	✓	\checkmark	\checkmark	
Indiabulls One 09, Gurugram	✓	✓	\checkmark	\checkmark	
Indiabulls Seirra, Vizag	✓	~	\checkmark	\checkmark	

Merger - Executive Summary



- Assets of Embassy Group to merge into Indiabulls Real Estate ("IBREL"), to create one of India's largest listed real
 estate companies
- The merged entity will have a balanced mix of commercial and residential assets which should provide a natural hedge against cyclicality and shall benefit from the new promoter, Mr. Jitendra Virwani, chairman of the Embassy Group
- Merger will create one of the leading market players among listed companies in the real estate sector in terms of surplus from launched projects, land bank ownership and residential stock + planned area development in India; 30 projects spread across major Tier I and a few Tier II cities of India
- Combined entity to be renamed Embassy Developments Ltd and to be co-headquartered in Mumbai and Bengaluru
- IBREL to be valued at ₹ 92.50 per share and swap ratio to be 6.619 shares of IBREL for every 10 shares of NAM Estates Pvt Ltd
- Residential business to have surplus from launched and planned residential projects exceeding ₹18,500 Cr; ₹201 Cr net investment to realize ₹10,667 Cr of surplus from launched residential assets
- Near completion inventory to generate a net surplus of ₹6,288 Cr
- Commercial square feet under development will increase substantially
- Platform to take advantage of recent market dislocations and accelerate growth through strong partnerships with investors and financial institutions

Merger Status



• Proposed scheme for amalgamation of NAM Estates & Embassy One Commercial Property Developments into the Company is underway :

Definitive agreement with Embassy	\checkmark
Approval from SEBI/Stock Exchanges	~
Approval from the Competition Commission of India	~
Restructuring of entities within Embassy to initiate merger with IBREL and approval from Regional Director, Ministry of Corporate Affairs (Hyderabad)	~



	Embassy	IBREL ^[1]	Combined Entity - IBREL
Overview ^[2]	Residential and commercial assets in India's leading commercial market with total launched and planned area of 56.2 Mn Sq. Ft.	 Leading residential real estate platform with total launched and planned area of 24.6 Mn Sq. Ft. 	India with an optimum mix across asset classes
Geographic Presence	 11 projects spread across Bengaluru and Chennai 	 19 projects spread across MMR, NCR, Jodhpur, Vadodara, Indore and Vizag 	
Asset Class (by Area) Residential Commercial	25%	95%	53%
Key Metrics	 Pending costs funded by sold receivables (which is higher by ₹20 cr) to realize ₹4,348 Cr of surplus from launched residential assets Planned commercial projects with annual rent potential of ₹4,097 Cr. 	 ₹221 Cr. required to realize ₹6,319 Cr. of surplus from launched residential assets Planned Commercial project with annual rent potential of ₹144 Cr. 	 Planned Commercial projects with annual rent

(1) Reference to IBREL in this slide include Sky / Sky Forest Projects (with PE Investor); (2) Total area under development excludes 23.4 mn sq. ft. of sold area of the combined entity; Note: All references to Residential assets of IBREL include commercial assets sold on Strata sale basis. All numbers are as per presentation dated 18-Aug-20 10

Merger - Key Metrics

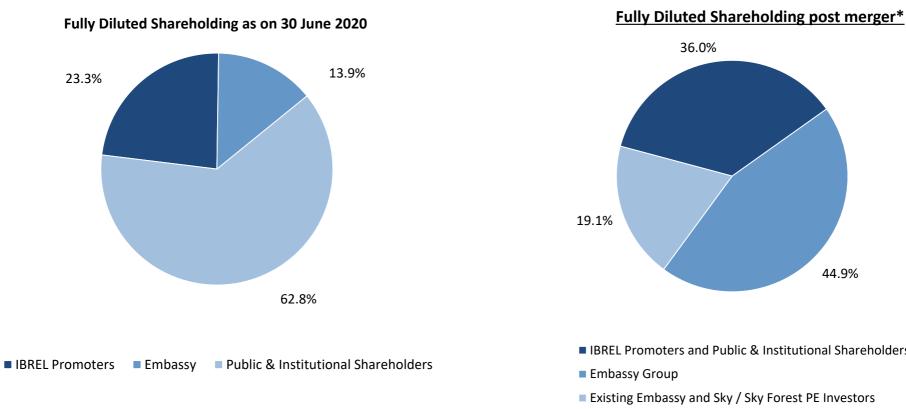
	IBREL ^[1]		Embassy		Combined Entity – IBREL
Million SFT				-	
Saleable + Leasable Area	24.6	+	56.2		80.8
Residential Stock + Planned Area	23.3	+	14.3		37.6
Commercial Planned Area	1.3	+	41.9		43.2
In ₹ Cr					
Residential Net Surplus Launched + Planned Projects	12,079	+	6,513		18,592
Residential Net Surplus Launched Projects	6,319	+	4,348		10,667
Residential Net Surplus Near Completion Projects	3,275	+	3,013		6,288
Sold Receivables	3,354	+	866		4,220

(1) Reference to IBREL in this slide includes Sky / Sky Forest Projects (with PE Investor); All numbers are as per presentation dated 18-Aug-20. Net Surplus = Pending Collections from Area Sold + Value of Unsold Inventory – Pending Construction Cost

Merger - Transformational Change in Ownership



- Indiabulls Real Estate (IBREL), Embassy select assets combine to create one of India's largest listed real estate enterprise
- Post merger, Mr. Jitendra Virwani, Chairman of Embassy Group, and certain other promoter entities of NAM Estates (Embassy Group) to be classified as the new promoter of the listed entity
 - Existing IBREL promoters will seek to declassify themselves as Promoters \succ



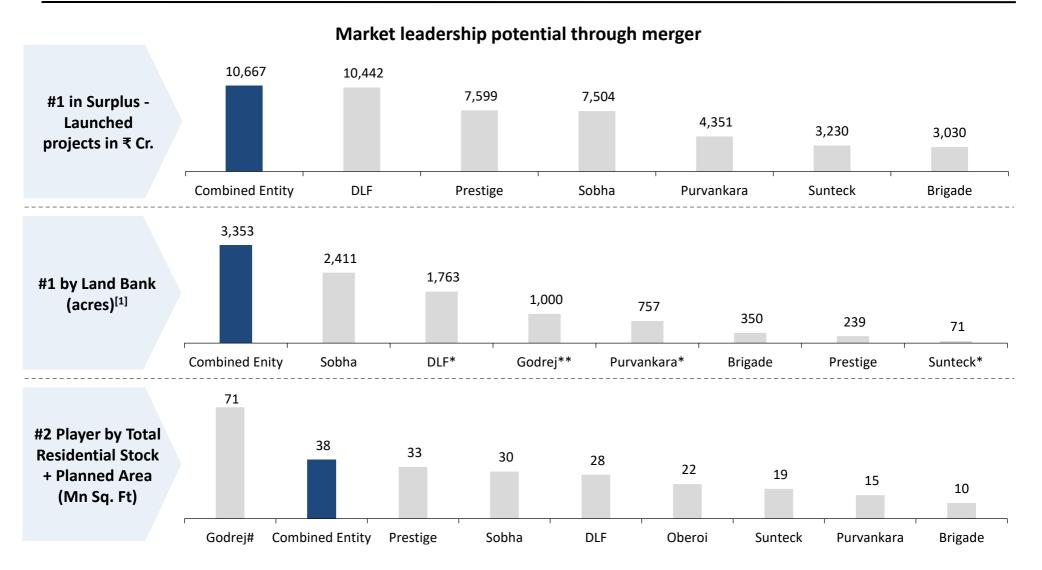
Shareholding pattern

IBREL Promoters and Public & Institutional Shareholders

44.9%

Existing Embassy and Sky / Sky Forest PE Investors





Sources: Company filings including investor presentations, call transcripts – as on Mar 31, 2020; * Assuming FSI of 2.5 – DLF (192 MSF, Purvankara (52 MSF), Sunteck (8 MSF); ** Indicates developable Land area under Vikhroli land parcel for Godrej, as indicated by Company call transcripts; # Indicates total launched + planned area for Godrej, unsold area unavailable; (1) IBREL has 89% economic interest in 1,424 acres of Nashik SEZ Land. All numbers are as per presentation dated 18-Aug-20.

Merger - Significant Growth Potential



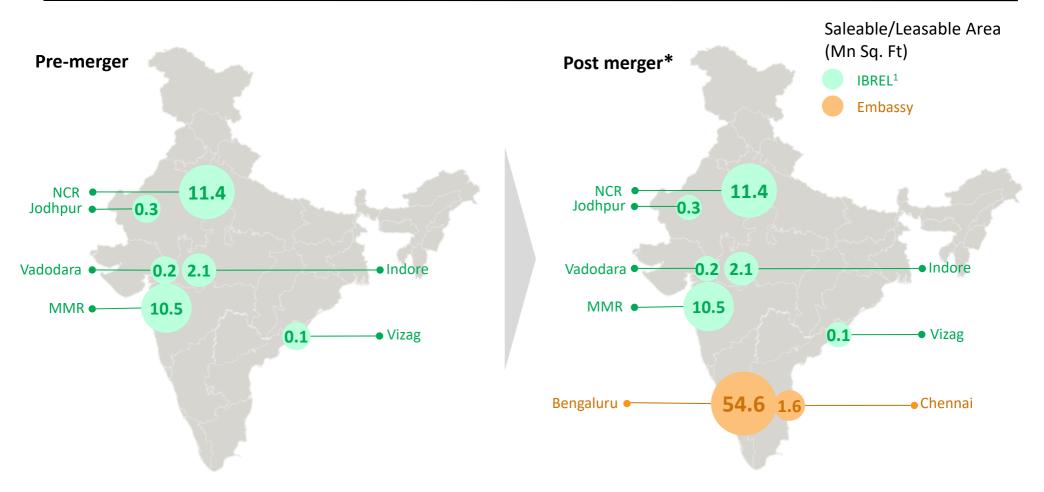
	IBR	:EL ^[1]		Emba	issy	Com	oined Entity – IBREL
Saleable Area & Leasable Area (Mn Sq. ft.)	24	1.6	+	56	5.2		80.8
	Residential	Commercial		Residential	Commercial		
OC / Near Completion	3.5	-	L	2.5	-		6.0
Other Launched	4.1	-		1.0	-		5.1
Planned	15.7	1.3	-	10.8	41.9		69.7
Net Residential Surplus (launched + planned) (₹ Cr)	12,	079	+	6,5	513		18,592
Sold Receivables (₹ Cr)	3,3	854	÷	86	56		4,220

Annual estimated future rentals potential from planned commercial assets in excess of ₹4,200 Cr

(1) Reference to IBREL in this slide includes Sky / Sky Forest Projects (with PE Investor); All numbers are as per presentation dated 18-Aug-20. Net Surplus = Pending Collections from Area Sold + Value of Unsold Inventory – Pending Construction Cost; OC: Occupancy Certificate

Merger - Combined entity to have Complementary Geographic Footprint



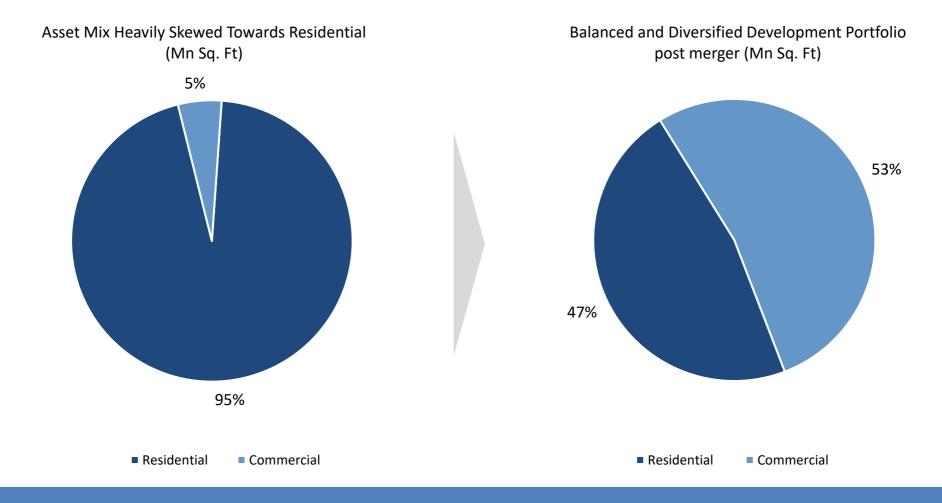


IBREL¹ shareholders to benefit from access to the leading commercial market of Bengaluru; Geographical diversification to reduce dependence on any one region of India

(1) Reference to IBREL in this slide includes Sky / Sky Forest Projects (with PE Investor); All numbers are as per presentation dated 18-Aug-20.

* Combined entity shall also own 3300+ acres of which it shall own an 89% economic interest in 1,424 acres of Nashik SEZ Land



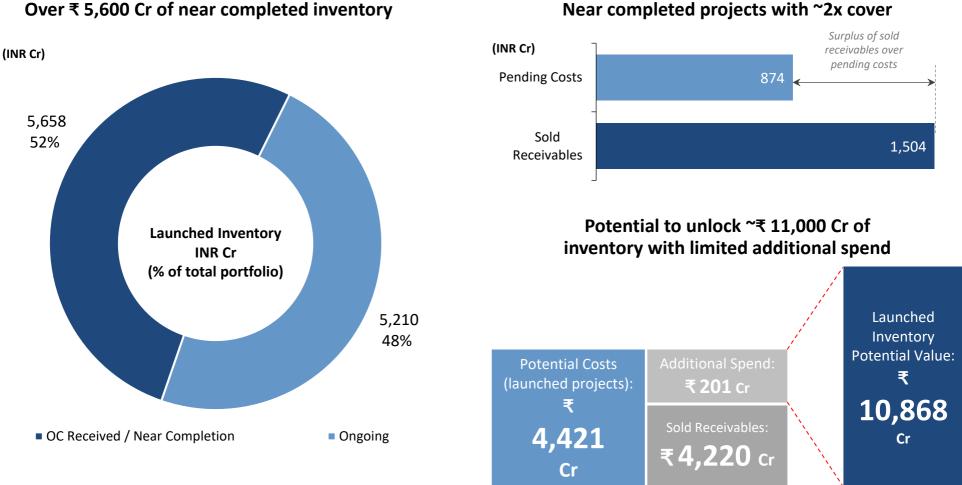


Balanced mix a natural hedge against cyclicality;

To benefit from new promoter relationships with a listed REIT and institutional investors

Combined Entity: Visibility on Near-Term Liquidity and **Cash Flows**





Over ₹ 5,600 Cr of near completed inventory

High levels of near completed projects with minimal additional costs provides near term liquidity



Appendix 1 – Completed Projects



Location	Worli, Mumbai
Area (Mn. Sq. Ft)	2.83
Total Sales Value (₹ Cr)	11,486
Pending Collection from Area Sold (₹ Cr)	37
Net Surplus (₹ Cr)	5,261





Indiabulls Greens, Panvel



Location	Panvel, Navi Mumbai
Area (Mn. Sq. Ft)	8.97
Total Sales Value (₹ Cr)	4,233
Pending Collection from Area Sold (₹ Cr)	1,164
Net Surplus (₹ Cr)	733





Actual image



Location	Savroli, Navi Mumbai
Area (Mn. Sq. Ft)	5.40
Total Sales Value (₹ Cr)	2,291
Pending Collection from Area Sold (₹ Cr)	88
Net Surplus (₹ Cr)	1,022





Actual image





Location	Gurugram (Sector 110)
Area (Mn. Sq. Ft)	1.76
Total Sales Value (₹ Cr)	1,016
Pending Collection from Area Sold (₹ Cr)	95
Net Surplus (₹ Cr)	137







Actual image



Location	Gurugram (Sector 103)
Area (Mn. Sq. Ft)	2.08
Total Sales Value (₹ Cr)	762
Pending Collection from Area Sold (₹ Cr)	6
Net Surplus (₹ Cr)	35







Actual image



Location	Jodhpur
Area (Mn. Sq. Ft)	0.63
Total Sales Value (₹ Cr)	293
Pending Collection from Area Sold (₹ Cr)	86
Net Surplus (₹ Cr)	200







Actual Image

One Indiabulls Park, Vadodara



Location	Vadodara
Area (mn. Sq. Ft)	0.23
Total Sales Value (₹ Cr)	86
Pending Collection from Area Sold (₹ Cr)	5
Net Surplus (₹ Cr)	66



Actual image





Actual image



Appendix 2 – Balance Development Projects



Location	Thane
Area (Mn. Sq. Ft)	2.58
Total Sales Value (₹ Cr)	3,115
Pending Collection from Area Sold (₹ Cr)	313
Net Surplus (₹ Cr)	1,806

Project location









Location	Gurugram (Sector 104)
Area (Mn. Sq. Ft)	3.59
Total Sales Value (₹ Cr)	1,970
Pending Collection from Area Sold (₹ Cr)	125
Net Surplus (₹ Cr)	783

Project location





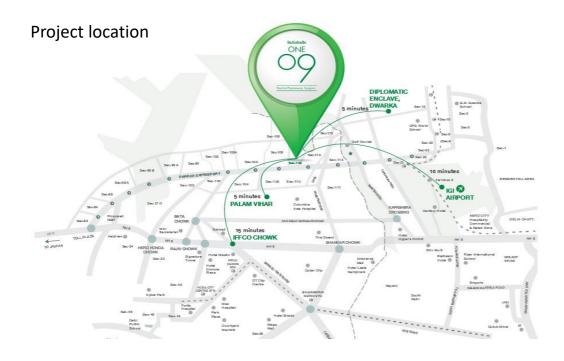
CGI



Indiabulls One 09, Gurugram



Location	Gurugram (Sector 109)
Area (Mn. Sq. Ft)	1.09
Total Sales Value (₹ Cr)	631
Pending Collection from Area Sold (₹ Cr)	186
Net Surplus (₹ Cr)	139









Location	Sonepat
Area (Mn. Sq. Ft)	1.75
Total Sales Value (₹ Cr)	216
Pending Collection from Area Sold (₹ Cr)	18
Net Surplus (₹ Cr)	52



Project location





Location	Vishakhapatnam
Area (Mn. Sq. Ft)	0.84
Total Sales Value (₹ Cr)	274
Pending Collection from Area Sold (₹ Cr)	59
Net Surplus (₹ Cr)	28









Project	Location	Net Surplus (₹ Cr)
Under Construction Projects		
Blu Estate & Club, Worli	Mumbai	1,990
Indiabulls Greens, Panvel	Mumbai	624
Indiabulls Golf City, Savroli	Mumbai	587
One Indiabulls Thane	Mumbai	790
One Indiabulls, Gurugram	NCR	783
Indiabulls One 09	NCR	139
Sub Total - Under Construction Projects		4,913

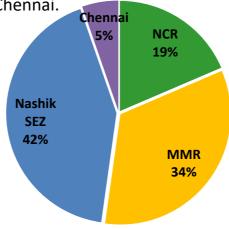
Development Portfolio – Net Surplus (Contd.)



Project	Location	Net Surplus (₹ Cr)
Planned Projects		
Indiabulls Imperial, Gurugram (Sec 106)	NCR	1,930
Arivali, Panvel	Mumbai	292
Silverlake Villas, Alibaug	Mumbai	69
Centrum, Indore	NCR	332
Blu Estate & Club (Additional)	Mumbai	2,755
One Indiabulls Thane (Additional)	Mumbai	1,016
Sub Total - Planned Projects		6,394
Grand Total		11,307

Land Bank

- 1. 1,929 acres spread over Mumbai, NCR, Chennai.
- 2. Nashik SEZ[#] of 1,424 acres



Net Surplus = Pending Collections from Area Sold + Value of Unsold Inventory – Pending Construction Cost # Company has 89% Economic Interest in SEZ Land



Appendix 3 – Owned Office Portfolio

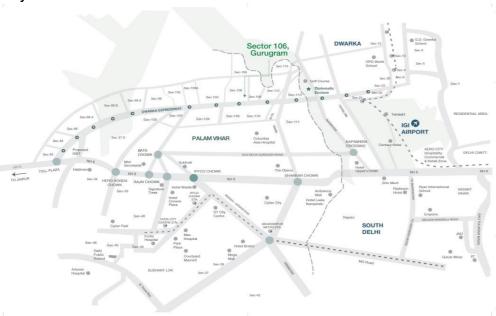
Owned Office Portfolio – Under Construction



Sector 106, Gurugram

Location	Gurugram (Sector 106)
Area (Mn. Sq. Ft)	1.31
Net Surplus (₹ Cr)	1,372
Expected in	2024

Project location



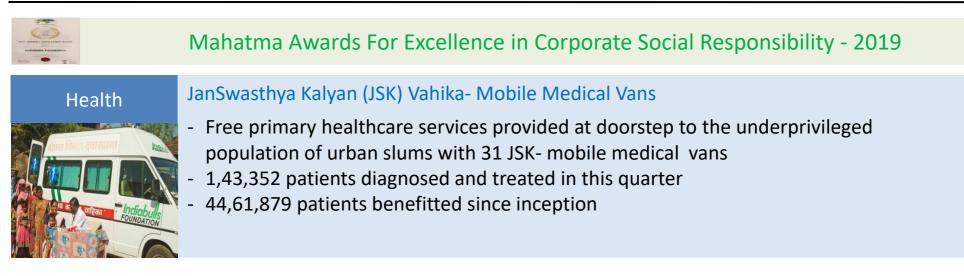




Appendix 4 – Corporate Social Responsibility


Indiabulls Foundation: Corporate Social Responsibility







- Indiabulls Foundation donated 2 ambulance vans to Municipal Corporation of Greater Mumbai to ferry Covid-19 Care patients within Mumbai.



37



Thank you

This document contains certain forward-looking statements based on current expectations of Indiabulls Real Estate Ltd.'s (CIN: L45101DL2006PLC148314) management. Actual results may vary significantly from the forward-looking statements in this document due to various risks and uncertainties. These risks and uncertainties include the effect of economic and political conditions in India, and outside India, volatility in interest rates and in securities markets, new regulations and government policies that might impact the business of Indiabulls Real Estate Ltd., the general state of the Indian economy and the management's ability to implement the company's strategy. Indiabulls Real Estate Ltd. doesn't undertake any obligation to update these forward-looking statements.

This document does not constitute an offer or recommendation to buy or sell any securities of Indiabulls Real Estate Ltd. or any of its subsidiaries or associate companies. This document also doesn't constitute an offer or recommendation to buy or sell any financial products offered by Indiabulls Real Estate Ltd.

Investor Contact : Mr. Vinayak Vishwanath investor.relations@indiabulls.com +91 22 6189 1481