

#### **Indiabulls Real Estate Limited**

**Investor Presentation** 

18th January, 2021

#### **Financial Performance**



Key Financial Highlights: Q3 FY21

IBREL Consolidated
Total Revenues (₹ Cr)
Expenses (₹ Cr)
PAT (₹ Cr)

Q3 FY21	Q3 FY20
756.8	1,317.7
649.1	1,201.3
80.6	49.2

Sales & Collections: Q3 FY21

Particulars
New Sales (₹ Cr)
Gross Collection (₹ Cr)

Q3 FY21	9M FY21
990	1,359
1,003	1,288

<sup>•</sup> Affordability of Real Estate is at a multi-year high with declining interest rates. We are seeing high demand for our completed products, and continue to expect robust collections for the rest of the financial year.

# Completed Inventory & Total Net Surplus from Ongoing Projects REAL ES



#### Completed Inventory

Particulars	Unsold Inventory	Sold Receivables	Net Surplus
Completed Projects (₹ Cr)	1,798	1,019	2,462

- Balance projects that are currently under execution to generate additional Net Surplus of ₹ 7,560 Cr. Details per project on slide 5.
- Net Surplus from Office Rental Portfolio is ₹ 1,372 Cr.

Total Net Surplus from Completed inventory, sold receivables and ongoing projects is ₹ 11,394 Cr.

## Merger/Business Update



- The proposed scheme of amalgamation of NAM Estates & Embassy One Commercial Property Developments into the Company was filed with SEBI/Stock Exchanges and Competition Commission of India for their approval. As on date, all administrative points are clarified and the approvals are expected anytime.
- Entities controlled by the Blackstone Group Inc have signed definitive documents for their participation in the Merger.
- Company has taken proactive steps to reduce its operating expenses from ₹200 Cr in FY 19-20 to less than ₹100 Cr in current financial year.
- Company has 1,929 acres of fully paid land bank spread across Mumbai, NCR, Chennai. As Government positions India as an attractive manufacturing destination, 1,424 acres of additional Nashik SEZ land can provide a significant impetus to asset monetization.

# Portfolio Summary as on date



#### **Indiabulls Real Estate Limited**

#### Completed with OC

Projects	Area (Mn. sq. ft.)	Net Surplus (₹ Cr)
Blu Estate & Club	0.4	1,046
Indiabulls Greens	0.2	59
Indiabulls Golf City	0.3	146
Enigma	0.5	155
Centrum Park	0.3	46
Mega Mall	0.6	209
One Indiabulls Park	0.2	70
Indiabulls City	0.7	67
Total	3.2	1,797

**Near Completion** 

Projects	Area (Mn. sq. ft.)	Net Surplus (₹ Cr)
Blu Estate & Club	0.1	197
Indiabulls Greens	0.4	90
Indiabulls Golf City	1.1	317
Enigma	0.6	37
Indiabulls Sierra	0.8	25
Total	3.0	665

Development

Development	Area (Mn. sq. ft.)	Net Surplus (₹ Cr)
Under Construction	15.5	4,937
Planned	8.3	2,623
Total	23.8	7,560

Office Rental Portfolio

Rental	Area (Mn. sq. ft.)	Net Surplus (₹ Cr)
Under Development	1.3	1,372

Land Bank	Area (Acres)
Mumbai, NCR & Chennai	1,929
Nashik SEZ	1,424

**Land Bank** 

Sold Receivables (₹ Cr) 2,788

Total Net Surplus from Ongoing Projects is ₹ 11,394

# **Project Approvals**



Projects	Fire NOC	Building Plan	Environment Clearance	Airport NOC
Owned Office Portfolio				
Commercial, Gurugram Sec 106		Land Developmer	nt License in Place	
Development Portfolio				
Blu Estate & Club, Mumbai	✓	✓	✓	✓
Indiabulls Greens, Panvel	✓	✓	✓	✓
Indiabulls Golf City, Savroli	✓	✓	✓	NA
One Indiabulls Thane	✓	✓	✓	NA
Enigma, Gurugram	✓	✓	✓	✓
One Indiabulls Gurugram	✓	✓	✓	✓
Indiabulls One 09, Gurugram	✓	✓	✓	✓
Indiabulls Seirra, Vizag	✓	✓	✓	✓

#### Merger - Executive Summary



- Assets of Embassy Group to merge into Indiabulls Real Estate ("IBREL"), to create one of India's largest listed real estate companies
- The merged entity will have a balanced mix of commercial and residential assets which should provide a natural hedge against cyclicality and shall benefit from the new promoter, Mr. Jitendra Virwani, chairman of the Embassy Group
- Merger will create one of the leading market players among listed companies in the real estate sector in terms of surplus from launched projects, land bank ownership and residential stock + planned area development in India; 30 projects spread across major Tier I and a few Tier II cities of India
- Combined entity to be renamed Embassy Developments Ltd and to be co-headquartered in Mumbai and Bengaluru
- IBREL to be valued at ₹ 92.50 per share and swap ratio to be 6.619 shares of IBREL for every 10 shares of NAM Estates Pvt Ltd
- Residential business to have surplus from launched and planned residential projects exceeding ₹18,500 Cr; ₹201 Cr net investment to realize ₹10,667 Cr of surplus from launched residential assets
- Near completion inventory to generate a net surplus of ₹6,288 Cr
- Subsequent to the merger being effected, the resultant listed entity shall be owned ~44.9% by Embassy Group, 26.2% by the existing public & institutional shareholders, 9.8% by existing IBREL Promoter Group and ~19.1% by BREP & other Embassy institutional investors
- Commercial square feet under development will increase substantially
- Platform to take advantage of recent market dislocations and accelerate growth through strong partnerships with investors and financial institutions

#### Merger - Snapshot



	Embassy	IBREL <sup>[1]</sup>	Combined Entity - IBREL
Overview <sup>[2]</sup>	Residential and commercial assets in India's leading commercial market with total launched and planned area of 56.2 Mn Sq. Ft.	Leading residential real estate platform with total launched and planned area of 24.6 Mn Sq. Ft.	India with an optimum mix across asset classes
Geographic Presence	■ 11 projects spread across Bengaluru and Chennai	■ 19 projects spread across MMR, NCR, Jodhpur, Vadodara, Indore and Vizag	
Asset Class (by Area)  Residential Commercial	75%	5%	53%
Key Metrics	<ul> <li>Pending costs funded by sold receivables (which is higher by ₹20 cr) to realize ₹4,348 Cr of surplus from launched residential assets</li> <li>Planned commercial projects with annual rent potential of ₹4,097 Cr.</li> </ul>	<ul> <li>₹221 Cr. required to realize ₹6,319 Cr. of surplus from launched residential assets</li> <li>Planned Commercial project with annual rent potential of ₹144 Cr.</li> </ul>	■ Planned Commercial projects with annual rent
		∖144 U.	

<sup>(1)</sup> Reference to IBREL in this slide include Sky / Sky Forest Projects (with PE Investor); (2) Total area under development excludes 23.4 mn sq ft of sold area of the combined entity; Note: All references to Residential assets of IBREL include commercial assets sold on Strata sale basis. All numbers are as per presentation dated 18-Aug-20

# Merger - Key Metrics



	IBREL <sup>[1]</sup>		Embassy		Combined Entity – IBREL
Million SFT					
Saleable + Leasable Area	24.6	+	56.2		80.8
Residential Stock + Planned Area	23.3	+	14.3	<b>&gt;</b>	37.6
Commercial Planned Area	1.3	+	41.9		43.2
In ₹ Cr					
Residential Net Surplus Launched + Planned Projects	12,079	+	6,513		18,592
Residential Net Surplus Launched Projects	6,319	+	4,348		10,667
Residential Net Surplus Near Completion Projects	3,275	+	3,013		6,288
Sold Receivables	3,354	+	866		4,220

<sup>(1)</sup> Reference to IBREL in this slide includes Sky / Sky Forest Projects (with PE Investor); All numbers are as per presentation dated 18-Aug-20. Net Surplus = Pending Collections from Area Sold + Value of Unsold Inventory — Pending Construction Cost

#### Merger - Transformational Change in Ownership

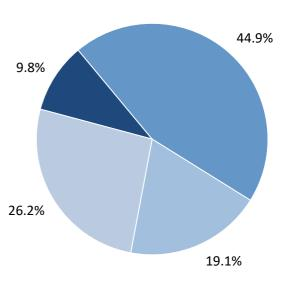


- Indiabulls Real Estate (IBREL), Embassy select assets combine to create one of India's largest listed real estate enterprise
- Post merger, Mr. Jitendra Virwani, Chairman of Embassy Group, and certain other promoter entities of NAM Estates (Embassy Group)
  to be classified as the new promoter of the listed entity
  - Existing IBREL promoters will seek to declassify themselves as Promoters

#### **Shareholding pattern**

# Fully Diluted Shareholding as on 30 June 2020 13.9% 23.3% 62.8% ■ IBREL Promoters ■ Embassy ■ Public & Institutional Shareholders

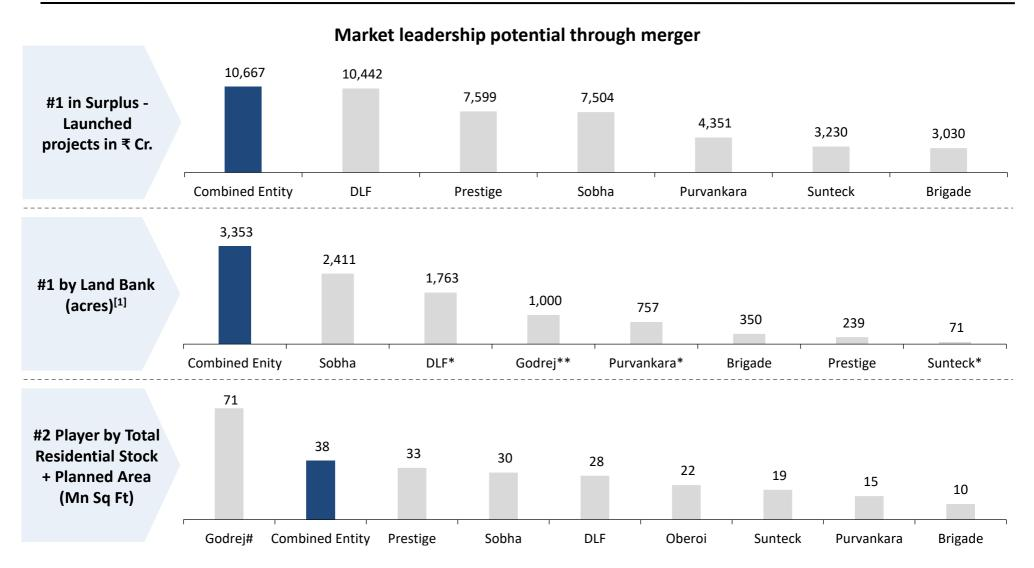
#### Fully Diluted Shareholding post merger\*



- IBREL Promoters
- Embassy Group
- Existing Embassy and Sky / Sky Forest PE Investors
- Public & Institutional Shareholders

## Merger - Combined Entity to Attain Size and Scale





Sources: Company filings including investor presentations, call transcripts – as on Mar 31, 2020; \* Assuming FSI of 2.5 – DLF (192 MSF, Purvankara (52 MSF), Sunteck (8 MSF); \*\* Indicates developable Land area under Vikhroli land parcel for Godrej, as indicated by Company call transcripts; # Indicates total launched + planned area for Godrej, unsold area unavailable; (1) IBREL has 89% economic interest in 1,424 acres of Nashik SEZ Land. All numbers are as per presentation dated 18-Aug-20.

## Merger - Significant Growth Potential

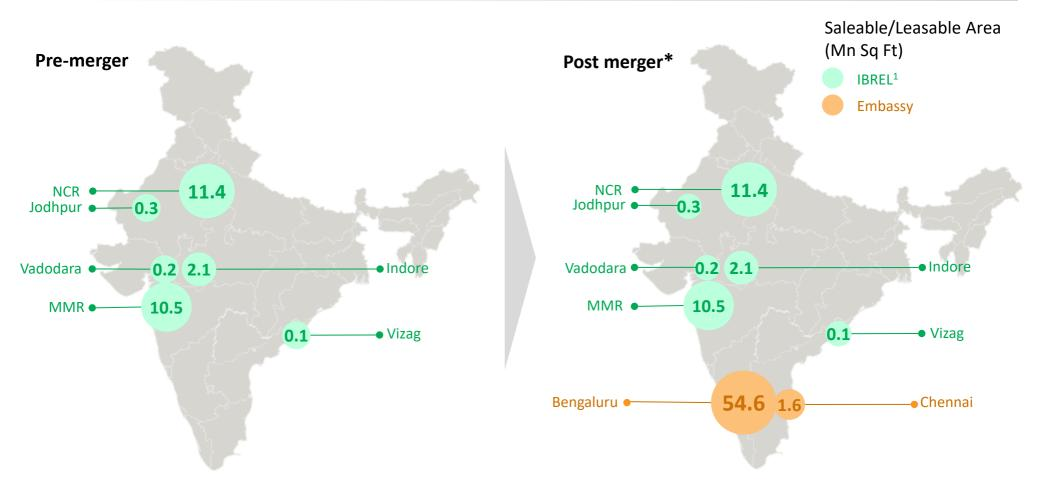


	IBR	EL <sup>[1]</sup>		Emba	assy	Comb	oined Entity – IBREL
Saleable Area & Leasable Area (Mn Sq ft)	24	1.6	+	56	5.2		80.8
	Residential	Commercial		Residential	Commercial		
OC / Near Completion	3.5	-	•	2.5	-		6.0
Other Launched	4.1	-		1.0	-		5.1
Planned	15.7	1.3	-	10.8	41.9		69.7
Net Residential Surplus (launched + planned) (₹ Cr)	12,	079	+	6,5	513	<b>&gt;</b>	18,592
Sold Receivables (₹ Cr)	3,3	354	+	80	56		4,220

Annual estimated future rentals potential from planned commercial assets in excess of ₹4,200 Cr

# Merger - Combined entity to have Complementary Geographic Footprint





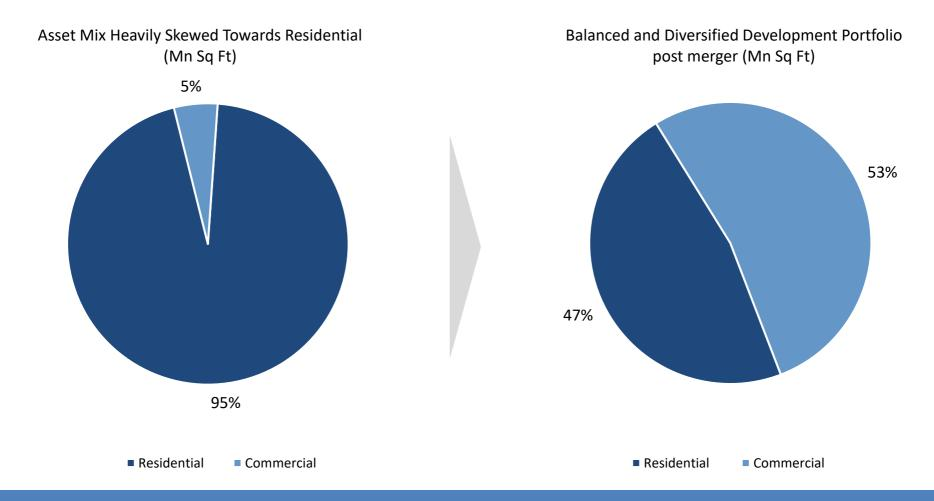
IBREL<sup>1</sup> shareholders to benefit from access to the leading commercial market of Bengaluru; Geographical diversification to reduce dependence on any one region of India

<sup>(1)</sup> Reference to IBREL in this slide includes Sky / Sky Forest Projects (with PE Investor); All numbers are as per presentation dated 18-Aug-20.

<sup>\*</sup> Combined entity shall also own 3300+ acres of which it shall own an 89% economic interest in 1,424 acres of Nashik SEZ Land

#### Merger - Diversification into Commercial Development



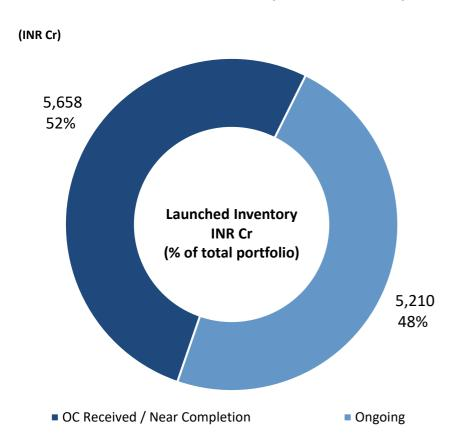


Balanced mix a natural hedge against cyclicality;
To benefit from new promoter relationships with a listed REIT and institutional investors

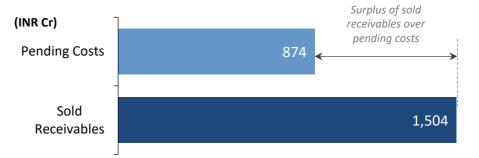
# Combined Entity: Visibility on Near-Term Liquidity and Cash Flows



#### Over ₹ 5,600 Cr of near completed inventory



#### Near completed projects with ~2x cover



# Potential to unlock ~₹ 11,000 Cr of inventory with limited additional spend



High levels of near completed projects with minimal additional costs provides near term liquidity



# **Appendix 1 – Completed Projects**

# Blu Estate & Club, Worli



Location	Worli, Mumbai
Area (Mn. Sq. Ft)	2.10
Total Sales Value (₹ Cr)	7,938
Pending Collection from Area Sold (₹ Cr)	559
Net Surplus (₹ Cr)	3,257





Actual image Actual image

# Indiabulls Greens, Panvel



Location	Panvel, Navi Mumbai
Area (Mn. Sq. Ft)	8.97
Total Sales Value (₹ Cr)	4,253
Pending Collection from Area Sold (₹ Cr)	1,218
Net Surplus (₹ Cr)	774



Actual image



Actual image

# Indiabulls Golf City, Savroli



Location	Savroli, Navi Mumbai
Area (Mn. Sq. Ft)	5.40
Total Sales Value (₹ Cr)	2,311
Pending Collection from Area Sold (₹ Cr)	92
Net Surplus (₹ Cr)	1,043



Actual image



Actual image



Actual image

# Enigma, Gurugram



Location	Gurugram (Sector 110)
Area (Mn. Sq. Ft)	1.76
Total Sales Value (₹ Cr)	1,033
Pending Collection from Area Sold (₹ Cr)	104
Net Surplus (₹ Cr)	191



Actual image



Actual image



Actual image

# Centrum Park, Gurugram



Location	Gurugram (Sector 103)
Area (Mn. Sq. Ft)	2.08
Total Sales Value (₹ Cr)	767
Pending Collection from Area Sold (₹ Cr)	7
Net Surplus (₹ Cr)	46



Actual image



Actual image



Actual image

# Mega Mall, Jodhpur



Location	Jodhpur
Area (Mn. Sq. Ft)	0.65
Total Sales Value (₹ Cr)	303
Pending Collection from Area Sold (₹ Cr)	85
Net Surplus (₹ Cr)	209



Actual Image



Actual image



Actual Image

## One Indiabulls Park, Vadodara



Location	Vadodara
Area (mn. Sq. Ft)	0.23
Total Sales Value (₹ Cr)	86
Pending Collection from Area Sold (₹ Cr)	7
Net Surplus (₹ Cr)	70



Actual image



Actual image



Actual image



# Appendix 2 – Balance Development Projects

#### One Indiabulls Thane



Location	Thane
Area (Mn. Sq. Ft)	1.59
Total Sales Value (₹ Cr)	1,644
Pending Collection from Area Sold (₹ Cr)	307
Net Surplus (₹ Cr)	804

#### **Project location**





Actual image



CGI

# One Indiabulls, Gurugram



Location	Gurugram (Sector 104)
Area (Mn. Sq. Ft)	3.59
Total Sales Value (₹ Cr)	1,970
Pending Collection from Area Sold (₹ Cr)	152
Net Surplus (₹ Cr)	776

CGI

#### **Project location**





CGI

# Indiabulls One 09, Gurugram



Location	Gurugram (Sector 109)
Area (Mn. Sq. Ft)	1.09
Total Sales Value (₹ Cr)	632
Pending Collection from Area Sold (₹ Cr)	178
Net Surplus (₹ Cr)	138









CGI





Location	Sonepat
Area (Mn. Sq. Ft)	1.75
Total Sales Value (₹ Cr)	221
Pending Collection from Area Sold (₹ Cr)	21
Net Surplus (₹ Cr)	67



Actual image

#### **Project location**



# Indiabulls Seirra, Vizag



Location	Vishakhapatnam
Area (Mn. Sq. Ft)	0.84
Total Sales Value (₹ Cr)	274
Pending Collection from Area Sold (₹ Cr)	59
Net Surplus (₹ Cr)	24





Actual image



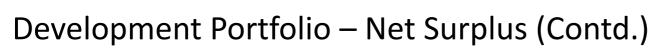
CGI

Actual image





Project	Location	Net Surplus (₹ Cr)
Under Construction Projects		
Blu Estate & Club, Worli	Mumbai	2,014
Indiabulls Greens, Panvel	Mumbai	625
Indiabulls Golf City, Savroli	Mumbai	580
One Indiabulls Thane	Mumbai	804
One Indiabulls, Gurugram	NCR	777
Indiabulls One 09	NCR	138
Sub Total - Under Construction Projects		4,937

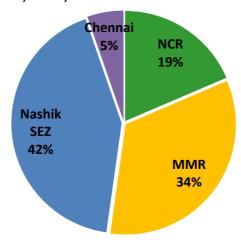




Project	Location	Net Surplus (₹ Cr)	
Planned Projects			
Indiabulls Imperial, Gurugram (Sec 106)	NCR	1,930	
Arivali, Panvel	Mumbai	292	
Silverlake Villas, Alibaug	Mumbai	69	
Centrum, Indore	NCR	332	
Sub Total - Planned Projects		2,623	
Grand Total		7,560	

#### **Land Bank**

- 1. 1,929 acres spread over Mumbai, NCR, Chennai.
- 2. Nashik SEZ# of 1,424 acres





# **Appendix 3 – Owned Office Portfolio**

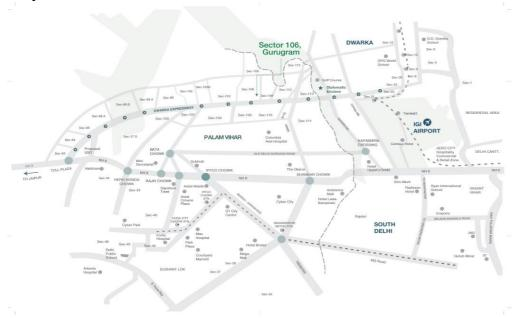
#### Owned Office Portfolio – Under Construction



#### Sector 106, Gurugram

Location	Gurugram (Sector 106)
Area (Mn. Sq. Ft)	1.31
Net Surplus (₹ Cr)	1,372
Expected in	2024

#### **Project location**





CGI



# Appendix 4 – Corporate Social Responsibility

# Indiabulls Foundation: Corporate Social Responsibility





Mahatma Awards For Excellence in Corporate Social Responsibility- 2019



#### JanSwasthya Kalyan (JSK) Vahika

- Free primary healthcare facility provided at doorstep to the underprivileged with 43 mobile medical vans
- -82,755 patients diagnosed during the quarter
- 41,79,554 patients have benefitted since inception

#### Free Charitable Medical Clinic

- During the quarter, 20,723 patients have benefitted from 13 clinics on a PAN-India level
- 9,19,006 patients have benefitted since inception

#### Paushtik Aahar



#### Paushtik Aahar

- Free nutritional supplements distributed to underprivileged and malnourished individuals
- 49,850 individuals benefitted this guarter
- 17,50,852 beneficiaries since inception

#### Education



#### Scholarship Program

- 10 underprivileged students awarded scholarship for higher education in this quarter
- 1,467 beneficiaries since inception



# Thank you

This document contains certain forward-looking statements based on current expectations of Indiabulls Real Estate Ltd.'s (CIN: L45101DL2006PLC148314) management. Actual results may vary significantly from the forward-looking statements in this document due to various risks and uncertainties. These risks and uncertainties include the effect of economic and political conditions in India, and outside India, volatility in interest rates and in securities markets, new regulations and government policies that might impact the business of Indiabulls Real Estate Ltd., the general state of the Indian economy and the management's ability to implement the company's strategy. Indiabulls Real Estate Ltd. doesn't undertake any obligation to update these forward-looking statements.

This document does not constitute an offer or recommendation to buy or sell any securities of Indiabulls Real Estate Ltd. or any of its subsidiaries or associate companies. This document also doesn't constitute an offer or recommendation to buy or sell any financial products offered by Indiabulls Real Estate Ltd.

Investor Contact: Mr. Vinayak Vishwanath

investor.relations@indiabulls.com

+91 22 6189 1481